

Differential geometry. — A metric on shape space with explicit geodesics, by Laurent Younes, Peter W. Michor, Jayant Shah and David Mumford.

ABSTRACT. — This paper studies a specific metric on plane curves that has the property of being isometric to classical manifold (sphere, complex projective, Stiefel, Grassmann) modulo change of parametrization, each of these classical manifolds being associated to specific qualifications of the space of curves (closed-open, modulo rotation etc.). Using these isometries, we are able to explicitly describe the geodesics, first in the parametric case, then by modding out the parametrization and considering horizontal vectors. We also compute the sectional curvature for these spaces, and show, in particular, that the space of closed curves modulo rotation and change of parameter has positive curvature. Experimental results that explicitly compute minimizing geodesics between two closed curves are finally provided.

KEY WORDS: Shape space; diffeomorphism group; Riemannian metric; Stiefel manifold.

MATHEMATICS SUBJECT CLASSIFICATION (2000): Primary 58B20, 58D15, 58E40.

INTRODUCTION

The definition and study of spaces of plane shapes has recently met a large amount of interest [2, 5, 7, 10, 18, 15], and has important applications, in object recognition, for the analysis of shape databases or in medical imaging. The theoretical background involves the construction of infinite-dimensional manifolds of shapes [7, 15]. The Riemannian framework, in particular, is appealing, because it provides shape spaces with a rich structure which is also useful for applications. A general discussion of several classes of metrics that can be introduced for this purpose can be found in [11].

The present paper focuses on a particular Riemannian metric that has very specific properties. This metric, which will be described in the next section, can be seen as a limit case of one of the classes studied in [11], and would receive the label $H_{1,\infty}$ in the nomenclature introduced therein. One of its surprising properties is that it can be characterized as the image of a Grassmann manifold under a suitably chosen Riemannian submersion. A consequence of this is the possibility to derive explicit geodesics in this shape space.

A precursor of the $H_{1,\infty}$ metric has been introduced in [18, 19] and studied in the context of open plane curves. It has also recently been used in [12]. Because the metric is placed on curves modulo changes of parametrization, the computation of geodesics naturally provides an elastic matching algorithm.

The paper is organized as follows. We first provide the definitions and notation that we will use for spaces of curves, the $H_{1,\infty}$ metric and the classical manifolds that will be shown to be isometric to it. We then study some local properties of the resulting manifold, discussing in particular its geodesics and sectional curvature. We finally provide

experimental results for the numerical computation of geodesics and the solution of the related elastic matching problem.

1. Spaces of curves

Throughout this paper, we will assume our plane curves are curves in the *complex* plane \mathbb{C} . Then real inner products and 2×2 determinants of real 2-vectors are given by $\langle x, y \rangle = \text{Re}(\bar{x}y)$ and $\text{det}(x, y) = \text{Im}(\bar{x}y)$.

We first recall the notations for various spaces of plane curves which we will need, some of which were introduced in the previous paper [11]. For all questions about infinite-dimensional analysis and differential geometry we refer to [9]. By

$$Imm_{op} = Imm([0, 2\pi], \mathbb{C})$$

we denote the space of C^{∞} -immersions $c:[0,2\pi] \to \mathbb{C}$. Here 'op' stands for *open* curve. $B_{i,\text{op}}$ is the quotient of Imm_{op} by the group $\text{Diff}^+([0,2\pi])$ of C^{∞} increasing diffeomorphisms of $[0,2\pi]$. Next

$$\operatorname{Imm}_{\operatorname{ev}}(S^1,\mathbb{C}), \quad \operatorname{Imm}_{\operatorname{od}}(S^1,\mathbb{C})$$

are the spaces of C^{∞} -immersions $c: S^1 \to \mathbb{C}$ of *even*, respectively *odd* rotation degree. Here, S^1 is the unit circle in \mathbb{C} , which will be identified in this paper to $\mathbb{R}/(2\pi\mathbb{Z})$. Then $B_{i,\text{ev}}$ and $B_{i,\text{od}}$ are the quotients of Imm_{ev} , respectively Imm_{od} by the group $\text{Diff}^+(S^1)$ of C^{∞} orientation preserving diffeomorphisms of S^1 . For example, $B_{i,\text{od}}$ contains the simple closed plane curves, since they have index +1 or -1 (depending on how they are oriented). These are the main focus of this study. To save us from enumerating special cases, we will often consider open curves as defined on S^1 but with a possible discontinuity at 0. We will also consider the quotients of these spaces by the group of translations, by the group of translations and rotations, and the group of translations, rotations and scalings.

Using the notation of [11], we can introduce the basic metric studied in this paper on these three spaces of immersions, but *modulo translations*, as follows. Identify $T_c(\text{Imm/transl})$ with the set of vector fields $h: S^1 \to \mathbb{C}$ along c modulo constant vector fields. Then we consider the limiting case of the scale invariant metric of Sobolev order 1 from [11, 4.8]:

(1)
$$G_c(h,h) = G_c^{\text{imm,scal},1,\infty}(h,h) = \frac{1}{\ell(c)} \int_{S^1} |D_s h|^2 ds$$

where, as in [11], $ds = |c_{\theta}| d\theta$ is arc-length measure, $D_s = D_{s,c} = |c_{\theta}|^{-1} \partial_{\theta}$ is the derivative with respect to arc-length, and $\ell(c)$ is the length of c. We also recall for later use the notation $v = c_{\theta}/|c_{\theta}|$ for the unit tangent vector, and, as multiplication by i is rotation by 90 degrees, n = iv for the unit normal. Note that this metric is invariant with respect to reparametrizations of the curve c, hence it induces a metric which we also call G on the quotient spaces $B_{i,op}$, $B_{i,ev}$ and $B_{i,od}$ also modulo translations.

The geodesic equation in all these metrics is a simple limiting case of those worked out in [11]. Suppose $c(\theta, t)$ is a geodesic. Then

$$c_{tt} = D_s^{-1}(\langle D_s c_t, v \rangle D_s c_t - \frac{1}{2} |D_s c_t|^2 v \rangle) - \overline{\langle \langle D_s c_t, v \rangle \rangle} c_t - \frac{1}{2} \overline{\langle |D_s c_t|^2 \rangle} D_s^{-2}(\kappa n).$$

Here the bar indicates the *average* of the quantity over the curve c, i.e. $\overline{\langle F \rangle} = \ell^{-1} \int F \, ds$. Unfortunately, this case was not worked out in [11], hence we give the details of its derivation in Appendix I. The local existence and uniqueness of solution to this equation can be proved easily, essentially because of the regularizing influence of the term D_s^{-1} . This will also follow from the explicit representation of these geodesics to be given below, but because of its more general applicability, we give a direct proof in Appendix I.

It is convenient to introduce the *momentum* $u = -D_s^2(c_t)$ associated to a geodesic. Using the momentum, the geodesic equation is easily rewritten in the more compact form:

$$u_t = -\langle u, D_s c_t \rangle v - \left(\langle D_s c_t, v \rangle - \overline{\langle \langle D_s c_t, v \rangle \rangle} \right) u - \frac{1}{2} \left(|D_s c_t|^2 + \overline{\langle |D_s c_t|^2 \rangle} \right) \kappa(c) n.$$

By the theory of Riemannian submersions, geodesics on the quotient spaces B_i are nothing more than *horizontal* geodesics in Imm, that is, geodesics which are perpendicular at one and hence all points to the orbit of the group of reparametrizations. As is shown in [11], horizontality is equivalent to the condition u = an for some scalar function $a(\theta, t)$. Substituting u = an and taking the *n*-component of the last equation, we find that horizontal geodesics are given by:

$$a_t = -a(\langle D_s c_t, v \rangle - \overline{\langle \langle D_s c_t, v \rangle \rangle}) + \frac{\kappa(c)}{2} (|D_s c_t|^2 + \overline{\langle |D_s c_t|^2 \rangle}).$$

From the inequality

$$|c_t(\theta_1, t) - c_t(\theta_0, t)| \le \int_C |D_s(c_t)| \, ds \le \sqrt{\ell} \sqrt{\int_C |D_s(c_t)|^2 \, ds},$$

we can easily deduce that the geodesic distance on Imm/(transl) is larger than the L^{∞} distance between the curves (optimized over translations).

There are several conserved momenta along each geodesic $t \mapsto c(\theta, t)$ of this metric (see [11, 4.8]): The 'reparametrization' momentum is

$$\frac{-1}{\ell(c)}\langle c_{\theta}, D_{s,c}^2 c_t \rangle |c_{\theta}|,$$

which vanishes along all horizontal geodesics. The translation momentum vanishes because the metric does not feel translation (constant vector fields along c). The angular momentum is

$$\frac{-1}{\ell(c)} \int_{S^1} \langle i.c, D_{s,c}^2 c_t \rangle \, ds = \frac{1}{\ell(c)} \int_{S^1} \kappa \langle v, c_t \rangle \, ds.$$

Since the metric is invariant under scalings, we also have the scaling momentum

$$\frac{-1}{\ell(c)} \int_{S^1} \langle c, D_{s,c}^2 c_t \rangle \, ds = \partial_t \log \ell(t).$$

So we may equivalently consider either the quotient space Imm/translations or consider the section of the translation action $\{c \in \text{Imm} : c(0) = 0\}$. In the same way, we may either pass modulo scalings or consider the section by fixing $\ell(c) = 1$, since the scaling momentum vanishes here. Finally, in some cases, we will pass modulo rotations. We could consider the section where angular momentum vanishes: but this latter is not especially simple.

2. The basic mapping for parametrized curves

2.1. The basic mapping

We introduce three function spaces:

 $V_{\text{op}} = \text{Vector space of all } C^{\infty} \text{ mappings } f : [0, 2\pi] \to \mathbb{R},$

 $V_{\text{ev}} = \text{Vector space of all } C^{\infty} \text{ mappings } f: S^1 \to \mathbb{R} \text{ such that } f(\theta + 2\pi) \equiv f(\theta),$

 $V_{\text{od}} = \text{Vector space of all } C^{\infty} \text{ mappings } f: S^1 \to \mathbb{R} \text{ such that } f(\theta + 2\pi) \equiv -f(\theta).$

All three spaces have the weak inner product with norm

$$||f||^2 = \int_0^{2\pi} f(x)^2 dx.$$

Given e, f from any of these spaces, the basic map is

$$\Phi: (e, f) \mapsto c(\theta) = \frac{1}{2} \int_0^\theta (e(x) + if(x))^2 dx.$$

The map c so defined carries $[0, 2\pi]$ or S^1 to \mathbb{C} . It need not be an immersion, however, because e and f might vanish simultaneously. Define

$$Z(e, f) = \{\theta : e(\theta) = f(\theta) = 0\}.$$

Then we get three maps:

$$\{(e, f) \in V_x \times V_x : Z(e, f) = \emptyset\} \rightarrow \operatorname{Imm}_x \quad \text{for } x = \text{op, ev, od.}$$

Looking separately at the three cases, define first the sphere $\mathbf{S}(V_{\mathrm{op}}^2)$ to be the set of $(e,f)\in V_{\mathrm{op}}^2$ such that $\|e\|^2+\|f\|^2=2$. $\mathbf{S}^0(V_{\mathrm{op}}^2)$ is defined as the subset where $Z(e,f)=\emptyset$. Then the magic of the map Φ is shown by the following key fact [18]:

2.2. THEOREM. Φ defines a map

$$\Phi: \mathbf{S}^0(V_{\mathrm{op}}^2) \to \{c \in \mathrm{Imm}_{\mathrm{op}} : \ell(c) = 1, c(0) = 0\} \cong \mathrm{Imm}_{\mathrm{op}}/(\mathrm{transl}, \mathrm{scalings})$$

which is an isometric 2-fold covering, using the natural metric on S and the metric $G^{imm,scal,1,\infty}$ on Imm_{op} .

PROOF. The mapping Φ is surjective: Given $c \in \operatorname{Imm_{op}}$ with c(0) = 0 and $\ell(c) = 1$, we write $c'(u) = r(u)e^{i\alpha(u)}$. Then we may choose $e(u) = \sqrt{2r(u)}\cos(\alpha(u)/2)$ and $f(u) = \sqrt{2r(u)}\sin(\alpha(u)/2)$. Since $1 = \ell(c) = \int_0^{2\pi}|c'(u)|\,du = \int_0^{2\pi}r(u)\,du$ we see that

$$||e||^2 + ||f||^2 = \int_0^{2\pi} 2r(u) \left(\cos^2\left(\frac{\alpha(u)}{2}\right) + \sin^2\left(\frac{\alpha(u)}{2}\right)\right) du = 2.$$

The only choice here is the sign of the square root, i.e. $\Phi(-e, -f) = \Phi(e, f)$, thus Φ is 2.1

To see that Φ is an isometry, let $\Phi(e, f) = c = x + iy$ and $\delta c = \delta x + i\delta y$. Then the differential $D\Phi(e, f)$ is given by

(2)
$$D\Phi(e,f): (\delta e,\delta f) \mapsto \delta c(\theta) = \int_{-\theta}^{\theta} (\delta e + i\delta f)(e+if) d\theta.$$

We have $ds = \frac{1}{2}|e+if|^2 d\theta$. This implies first that $\ell(c) = (\|e\|^2 + \|f\|^2)/2 = 1$ as required. Then

$$\begin{split} D_s(\delta c) &= \frac{2(e+if)(\delta e+i\delta f)}{|e+if|^2}, \\ G_c(\delta c,\delta c) &= \frac{1}{2} \int_0^{2\pi} |D_s(\delta c)|^2 \, ds = \int_0^{2\pi} |\delta e+i\delta f|^2 \, d\theta = \|(\delta e,\delta f)\|^2. \end{split}$$

The dictionary between pairs (e, f) and immersions c connects many properties of each with those of the other. Curvature κ works out especially nicely. We list here some of the connections:

$$\frac{ds}{d\theta} = |c_{\theta}| = \frac{1}{2}(e^2 + f^2), \quad v = D_s(c) = \frac{(e+if)^2}{e^2 + f^2},$$

and if $W_{\theta}(e, f) = ef_{\theta} - fe_{\theta}$ is the Wronskian, then

$$v_{\theta} = \left(\frac{(e+if)^2}{e^2 + f^2}\right)_{\theta} = 2\frac{W_{\theta}(e, f)}{e^2 + f^2}iv,$$

hence

$$\kappa = 2 \frac{W_{\theta}(e, f)}{(e^2 + f^2)^2}$$
 for the curvature of c .

2.3. Geodesics leaving the space of immersions

Since geodesics on a sphere are always given by great circles, this theorem gives us the first case of explicit geodesics on spaces of curves in the metric of this paper. However, note that great circles in the open part \mathbf{S}^0 are susceptible to crossing the 'bad' part $\mathbf{S} - \mathbf{S}^0$ somewhere. This occurs if and only if there exists θ such that $(e+if)(\theta)$ and $(\delta e+i\delta f(\theta))$ have identical complex arguments modulo π . So we find that our metric on Imm is *incomplete*.

We can form a commutative diagram:

$$\begin{split} \varPhi: \mathbf{S}^0(V_{\mathrm{op}}^2) & \stackrel{2\text{-fold}}{\longrightarrow} \mathrm{Imm_{\mathrm{op}}/(transl,\, scalings)} \\ & \qquad \qquad \qquad \qquad \qquad \qquad \qquad \qquad \\ \widetilde{\varPhi}: \mathbf{S}(V_{\mathrm{op}}^2) & \longrightarrow & C^{\infty}([0,2\pi],\, \mathbb{C})/(transl,\, scalings) \end{split}$$

where we have denoted the extended Φ by $\widetilde{\Phi}$. For rather technical reasons $\widetilde{\Phi}$ is not surjective: there are pathological non-negative C^{∞} functions which have no C^{∞} square root (see [8], e.g.) But what this diagram does do is give some space of maps to hold the extended geodesics. The example:

$$e(x, s) + if(x, s) = (x + is)/\sqrt{C}, \quad -\pi \le x \le \pi, -1 \le s \le 1, \ C = 2a^3/3 + 2as^2,$$

 $c(x, s) = (x^3/3 - s^2x + isx^2)/C - is/2$ (suitably translated)

is shown in Figure 1. This is a geodesic in which all curves are immersions for $s \neq 0$, but $c_x(x, 0)$ has a double zero at $x = \pi$.

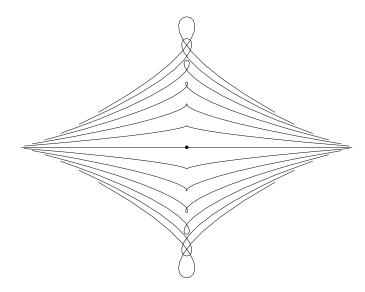


FIG. 1. The generic way in which a family of open immersions crosses the hypersurface where $Z \neq \emptyset$. The parametrized straight line in the middle of the family has velocity with a double zero at the black dot, hence is not an immersion. See text.

2.4. The basic mapping in the periodic case

Next, consider the periodic cases. Here we need the Stiefel manifolds:

$$\mathbf{St}(2, V) = \{ \text{orthonormal pairs } (e, f) \in V \times V \}, \quad V = V_{\text{ev}} \text{ or } V_{\text{od}},$$

and $\mathbf{St}^0(2, V)$ the subset defined by the constraint $Z(e, f) = \emptyset$. For later use, it is also convenient to note that $\mathbf{St}(2, V) = \{A \in L(\mathbb{C}, V) : A^T A = \mathrm{Id}_{\mathbb{C}}\}$ where $L(\mathbb{C}, V)$ is the space of linear maps from \mathbb{C} to V and $\langle A^T v, w \rangle_{\mathbb{C}} = \langle v, Aw \rangle_{V}$. For $(e, f) \in \mathbf{S}^0(V_{\mathrm{op}}^2)$, when is $c = \Phi(e, f)$ periodic? If and only if

(A)
$$c' = \frac{1}{2}(e + if)^2$$
 is periodic, so that $e, f \in V_{ev}$ or V_{od} ;

(B)
$$0 = \int_0^{2\pi} c'(u) \, du = \frac{1}{2} \int_0^{2\pi} (e^2 - f^2) \, du + i \int_0^{2\pi} ef \, du.$$

Condition (B) says that $\|e\|^2 = \|f\|^2 = 1$ (since the sum is 2) and $\langle e, f \rangle = 0$, so that $(e, f) \in \mathbf{St}^0(2, V_{\text{ev}})$ or $(e, f) \in \mathbf{St}^0(2, V_{\text{od}})$. Recall that the index n of an immersed curve c is defined by considering $\log(c')$. The log must satisfy $\log(c'(\theta+2\pi)) \equiv \log(c'(\theta)) + 2\pi n$ for some n and this is the index. So this index is even or odd depending on whether the square root of c' is periodic or anti-periodic, that is, whether e, f are both in V_{ev} or in V_{od} . So if Φ is restricted to $\mathbf{St}^0(2, V_{\text{ev}})$ or $\mathbf{St}^0(2, V_{\text{od}})$ (and is still denoted Φ), it provides isometric 2-fold coverings

$$\Phi : \mathbf{St}^{0}(2, V_{\text{ev}}) \to \{c \in \text{Imm}_{\text{ev}}(S^{1}, \mathbb{C}) : c(0) = 0, \ \ell(c) = 1\},$$

$$\Phi : \mathbf{St}^{0}(2, V_{\text{od}}) \to \{c \in \text{Imm}_{\text{od}}(S^{1}, \mathbb{C}) : c(0) = 0, \ \ell(c) = 1\}.$$

All three of these maps Φ can be modified so as to divide out by rotations. The mapping $(e, f) \mapsto e^{i\varphi}(e+if)$ produces a rotation of the immersed curve $\Phi(e, f)$ through an angle 2φ . The complex projective space $\mathbf{CP}(V_{\mathrm{op}}^2)$ is $\mathbf{S}(V_{\mathrm{op}}^2)$ divided by the action of rotations, and we denote by $\mathbf{CP}^0(V_{\mathrm{op}}^2)$ the subset obbtained by dividing $\mathbf{S}^0(V_{\mathrm{op}}^2)$ by rotations. The group generated by translations, rotations and scalings will be called the group of *similitudes*, abreviated as 'sim'. Then we get the variant

$$\Phi: \mathbf{CP}^0(V_{\mathrm{op}}^2) \to \mathrm{Imm}_{\mathrm{op}}/(\mathrm{sim}).$$

Similarly, let $\mathbf{Gr}(2, V)$ be the Grassmannian of unoriented 2-dimensional subspaces of V and let $\mathbf{Gr}^0(2, V)$ be its subset containing all subspaces W with $Z(W) = \emptyset$ for $V = V_{\text{ev}}$ or $V = V_{\text{od}}$. Then we have maps

$$\Phi: \mathbf{Gr}^0(2, V_{\text{ev}}) \to \operatorname{Imm}_{\text{ev}}/(\sin), \quad \Phi: \mathbf{Gr}^0(2, V_{\text{od}}) \to \operatorname{Imm}_{\text{od}}/(\sin).$$

For later use, we describe the tangent spaces of these spaces. The tangent space T_W **Gr** to **Gr**(2, V) at $W \in$ **Gr**(2, V) is naturally identified with $L(W, W^{\perp})$ and has the following norm, induced from that on V:

$$||v||^2 = \operatorname{tr}(v^T \circ v) = ||v(e)||^2 + ||v(f)||^2$$

for $v \in T_W$ **Gr** and $\{e, f\}$ an orthonormal basis of W. Similarly, $T_{(e, f)}$ **St** can be naturally identified with pairs $\{\delta e, \delta f\}$ in V such that $\langle e, \delta e \rangle = \langle f, \delta f \rangle = \langle e, \delta f \rangle + \langle f, \delta e \rangle = 0$ with norm

$$\|(\delta e, \delta f)\|^2 = \|\delta e\|^2 + \|\delta f\|^2.$$

The same definition holds for $T_{(e,f)}(\mathbf{S})$, this time with the constraint $\langle e, \delta e \rangle + \langle f, \delta f \rangle = 0$.

3. The basic mapping for shapes

3.1. Dividing out by the group of reparametrizations

Let $C^{\infty,+}([0,2\pi])$ be the group of increasing diffeomorphisms φ of $[0,2\pi]$ (so that $\varphi(0)=0, \varphi(2\pi)=2\pi$) and let $C^{\infty,+}(\mathbb{R})$ be the group of increasing C^{∞} diffeomorphisms $\varphi:\mathbb{R}\to\mathbb{R}$ such that $\varphi(x+2\pi)\equiv\varphi(x)+2\pi$ for all x. Modulo the central subgroup of

translations $\varphi(x) = x + 2\pi n$, the second group is just **Diff**⁺(S^1). For $V = V_{\rm op}$, $V_{\rm ev}$, $V_{\rm od}$ let U(V) be the group of unitary maps on V given by

$$f \mapsto f^{\varphi} = \sqrt{\varphi'} \, (f \circ \varphi), \quad \text{where} \quad \begin{cases} \varphi \in C^{\infty,+}([0,2\pi]) & \text{if } V = V_{\text{op}}, \\ \varphi \in C^{\infty,+}(\mathbb{R}) & \text{if } V = V_{\text{ev}}, V_{\text{od}}. \end{cases}$$

These are the reparametrization groups for our various spaces. The infinitesimal action of a vector field X on $[0, 2\pi]$ or a periodic vector field X on S^1 is then

$$(3) f \mapsto \frac{1}{2} X_{\theta} \cdot f + X \cdot f_{\theta}.$$

For all three sets of isometries Φ , we can now divide each side by the reparametrization group U(V). For open curves, we get a diagram

$$\overline{\Phi}: \mathbf{S}^{0}(V_{\mathrm{op}}^{2})/U(V_{\mathrm{op}}) \xrightarrow{\text{2-fold}} B_{i,\mathrm{op}}/(\mathrm{transl}, \mathrm{scalings})$$

$$\downarrow \qquad \qquad \downarrow \qquad \qquad \downarrow$$

$$\overline{\Phi}: \mathbf{CP}^{0}(V_{\mathrm{op}}^{2})/U(V_{\mathrm{op}}) \xrightarrow{\approx} B_{i,\mathrm{op}}/(\mathrm{sim})$$

and a similar one for closed curves of even and odd index where $V = V_{ev}$, V_{od} and $B = B_{i,ev}$, $B_{i,od}$:

$$\overline{\Phi}: \mathbf{St}^{0}(2, V)/U(V) \xrightarrow{\text{2-fold}} B/(\text{transl, scalings})$$

$$\downarrow \qquad \qquad \downarrow \qquad \qquad \downarrow$$

$$\overline{\Phi}: \mathbf{Gr}^{0}(2, V)/U(V) \xrightarrow{\approx} B/(\text{sim})$$

Here we have divided by isometries on both the left and right: by U(V) or $U(V) \times S^1$ on the left (where S^1 rotates the basis $\{e, f\}$) and by reparametrizations and rotations on the right. Thus $\overline{\Phi}$ is again an isometry if we make both quotients into Riemannian submersions. This means we must identify the tangent spaces to the quotients with the *horizontal* subspaces of the tangent spaces in the larger space, i.e. those perpendicular to the orbits of the isometric group actions. For St, this means:

3.2. PROPOSITION. The tangent vector $\{\delta e, \delta f\}$ to **St** satisfies

$$\langle \delta e, e \rangle = \langle \delta f, f \rangle = 0, \quad \langle \delta e, f \rangle + \langle \delta f, e \rangle = 0.$$

It is horizontal for the rotation action if and only if

both δe , δf are perpendicular to both e, f.

It is horizontal for the reparametrization group if

$$W_{\theta}(e, \delta e) + W_{\theta}(f, \delta f) = 0$$

where $W_{\theta}(a, b) = ab_{\theta} - ba_{\theta}$ is the Wronskian with respect to the parameter θ .

PROOF. Consider the action of rotations, which is one-dimensional, with orbits $\beta \mapsto e^{i\beta}(e+if)$; the direction at (e,f) is chosen as (-f,e). So $(\delta e,\delta f)$ being horizontal at (e,f) for this action means that $-\langle f,\delta e\rangle + \langle e,\delta f\rangle = 0$. This proves the first assertion.

For the action of U(V), one has to note that horizontal vectors must satisfy

$$\langle \frac{1}{2}X_{\theta} \cdot e + X \cdot e_{\theta}, \delta e \rangle + \langle \frac{1}{2}X_{\theta} \cdot f + X \cdot f_{\theta}, \delta f \rangle = 0$$

for any periodic vector field X on \mathbb{R} , which yields the horizontality condition after integration by parts of the terms in X_{θ} .

Horizontality on the shape space side means (see [11]):

- 3.3. PROPOSITION. $h \in T_c \operatorname{Imm}(S^1, \mathbb{C})$ is horizontal for the action of $\operatorname{Diff}(S^1)$ if and only if $D_s^2(h)$ is normal to the curve, i.e. $\langle v, D_s^2(h) \rangle = 0$.
- 3.4. PROPOSITION. For any smooth path c in $\text{Imm}(S^1, \mathbb{R}^2)$ there exists a smooth path φ in $\text{Diff}(S^1)$ with $\varphi(0,\cdot) = \text{Id}_{S^1}$ depending smoothly on c such that the path e given by $e(t,\theta) = c(t,\varphi(t,\theta))$ is horizontal: $\langle D_s^2(e_t), e_\theta \rangle = 0$.

This is a variant of [11, 4.6].

PROOF. Writing D_c instead of D_s we note that

$$D_{c\circ\varphi}(f\circ\varphi) = \frac{(f_\theta\circ\varphi)\varphi_\theta}{|c_\theta\circ\varphi|\cdot|\varphi_\theta|} = (D_c(f))\circ\varphi$$

for $\varphi \in \text{Diff}^+(S^1)$. So we have $L_{n,c\circ\varphi}(f\circ\varphi)=(L_{n,c}f)\circ\varphi$.

Let us write $e = c \circ \varphi$ for $e(t, \theta) = c(t, \varphi(t, \theta))$, etc. We look for φ as the integral curve of a time dependent vector field $\xi(t, \theta)$ on S^1 , given by $\varphi_t = \xi \circ \varphi$. We want the following expression to vanish:

$$\langle D_{c\circ\varphi}^{2}(\partial_{t}(c\circ\varphi)), \partial_{\theta}(c\circ\varphi)\rangle = \langle D_{c\circ\varphi}^{2}(c_{t}\circ\varphi + (c_{\theta}\circ\varphi)\varphi_{t}), (c_{\theta}\circ\varphi)\varphi_{\theta}\rangle$$

$$= \langle D_{c}^{2}(c_{t})\circ\varphi + D_{c}^{2}(c_{\theta}\xi)\circ\varphi, c_{\theta}\circ\varphi\rangle\varphi_{\theta}$$

$$= ((\langle D_{c}^{2}(c_{t}), c_{\theta}\rangle + \langle D_{c}^{2}(\xi c_{\theta}), c_{\theta}\rangle)\circ\varphi)\varphi_{\theta}.$$

Using the time dependent vector field $\xi = -\frac{1}{|c_{\theta}|}D_c^{-2}(\langle D_c^2(c_t), v \rangle)$ and its flow φ achieves this. \Box

3.5. Bigger spaces

As we will see below, we can describe geodesics in the 'classical' spaces **S**, **CP**, **St**, **Gr** quite explicitly. By the above isometries, this gives us the geodesics in the various spaces Imm, B_i . But, as we mentioned above for the space **S**, geodesics in the 'good' parts \mathbf{S}^0 , \mathbf{CP}^0 , \mathbf{St}^0 , \mathbf{Gr}^0 do not stay there, but they cross the 'bad' part where $Z(e, f) \neq \emptyset$. Now the basic mapping is still defined on the full sphere, projective space, Stiefel manifold or Grassmannian, giving us some smooth mappings of $[0, 2\pi]$ or S^1 to \mathbb{C} , possibly modulo translations, rotations and/or scalings.

But when we divide by $U(V_{\rm op})$, a major problem arises. The orbits of $U(V_{\rm op})$ acting on $C^{\infty}([0,2\pi],\mathbb{C})$ are not closed, hence the topological quotient of the space $C^{\infty}([0,2\pi],\mathbb{C})$ by $U(V_{\rm op})$ is *not Hausdorff*. This is shown by the following construction:

- (1) Start with a C^{∞} non-decreasing map ψ from $[0, 2\pi]$ to itself such that $\psi(\theta) \equiv \pi$ for θ in some interval I.
- (2) Let $\psi_n(\theta) = (1 1/n)\psi(\theta) + \theta/n$. The sequence $\{\psi_n\}$ of diffeomorphisms of $[0, 2\pi]$ converges to ψ .
- (3) Then for any $c \in \text{Imm}_{op}$, the maps $c \circ \psi_n$ are all in the orbit of c. But they converge to $c \circ \psi$ which is constant on the whole interval I, hence is not in the orbit.

Thus, if we want some Hausdorff space of curves which (a) have singularities more complex than those of immersed curves and (b) can hold the extensions of geodesics in some space B_i which come from the map Φ , we must divide $C^{\infty}([0, 2\pi], \mathbb{C})$ by some equivalence relation larger than the group action by U(V). The simplest seems to be: first define a monotone relation $R \subset [0, 2\pi] \times [0, 2\pi]$ to be any closed subset such that $p_1(R) = p_2(R) = [0, 2\pi]$ (p_1 and p_2 being the projections on the axes) and for every pair of points $(s_1, t_1) \in R$ and $(s_2, t_2) \in R$, either $s_1 \leq s_2$ and $t_1 \leq t_2$ or vice versa. Then $f, g : [0, 2\pi] \to \mathbb{C}$ are Fréchet equivalent if there is a monotone relation R such that f(s) = g(t) for all $(s, t) \in R$.

This is a good equivalence relation because if $\{f_n\}$, $\{g_n\}$: $[0, 2\pi] \to \mathbb{C}$ are two sequences and $\lim_n f_n = f$, $\lim_n g_n = g$ and f_n , g_n are Fréchet equivalent for all n, then f, g are Fréchet equivalent. The essential point is that the set of non-empty closed subsets of a compact metric space X is compact in the Hausdorff topology (see [1]). Thus if $\{R_n\}$ are the monotone relations instantiating the equivalence of f_n and g_n , then a subsequence $\{R_{n_k}\}$ Hausdorff converges to some $R \subset [0, 2\pi] \times [0, 2\pi]$ and it is immediate that R is a monotone relation making f and g Fréchet equivalent.

Define

$$B_{\text{big.op}} = C^{\infty}([0, 2\pi], \mathbb{C})/(\text{Fréchet equivalence, translations, scalings}).$$

Then we have a commutative diagram

$$\Phi: \mathbf{S}^0(V_{\mathrm{op}}^2) \longrightarrow B_{i,\mathrm{op}}/(\mathrm{transl}, \mathrm{scalings})$$

$$\downarrow \qquad \qquad \qquad \downarrow \qquad \qquad \downarrow$$

$$\widetilde{\Phi}: \mathbf{S}(V_{\mathrm{op}}^2) \longrightarrow B_{\mathrm{big},\mathrm{op}}$$

Thus the whole of a geodesic which enters the 'bad' part of $S(V_{op})$ creates a path in $B_{\text{big,op}}$. Of course, the same construction works for closed curves also. We will see several examples in the next section.

4. Construction of geodesics

4.1. Great circles in spheres

The space $S(V^2)$ being the sphere of radius $\sqrt{2}$ on V^2 , its geodesics are the great circles. Thus, the geodesic distance between (e^0, f^0) and (e^1, f^1) is given by $\sqrt{2}D$ with

$$D = \arccos((\langle e^0, e^1 \rangle + \langle f^0, f^1 \rangle)/2)$$

and the geodesic is given by

$$e(t) = \frac{\sin((1-t)D)}{\sin D} e^{0} + \frac{\sin(tD)}{\sin D} e^{1},$$

$$f(t) = \frac{\sin((1-t)D)}{\sin D} f^{0} + \frac{\sin(tD)}{\sin D} f^{1}.$$

The corresponding geodesic on Imm_{op} modulo translation and scaling is the time-indexed family of curves $t \mapsto c(u, t)$ with

$$\partial c/\partial u = \frac{1}{2}(e(t) + if(t))^2 = (e(t)^2 - f(t)^2)/2 + ie(t)f(t).$$

The following notation will be used throughout this section:

$$c^{0}(u) = c(u, 0),$$
 $c^{1}(u) = c(u, 1),$ $\partial c^{0}/\partial u = r_{0}(u)e^{i\alpha^{0}(u)},$ $\partial c^{1}/\partial u = r_{1}(u)e^{i\alpha^{1}(u)},$

so that $e^j = \sqrt{2r_j}\cos{(\alpha^j/2)}$ and $f^j = \sqrt{2r_j}\sin{(\alpha^j/2)}$ for j = 0, 1. Thus the distance D is

$$D_{\text{op}}(c^0, c^1) = \arccos \int_0^{2\pi} \sqrt{r_0 r_1} \cos \frac{\alpha^1 - \alpha^0}{2} du.$$

The metric on Imm_{op} modulo rotations is

$$\begin{split} D_{\text{op,rot}}(c^0, c^1) &= \inf_{\alpha} \arccos \int_0^{2\pi} \sqrt{r_0 r_1} \cos \frac{\alpha^1 - \alpha^0 - \alpha}{2} du \\ &= \arccos \sup_{\alpha} \int_0^{2\pi} \sqrt{r_0 r_1} \left(\cos \frac{\alpha^1 - \alpha^0}{2} \cos \frac{\alpha}{2} + \sin \frac{\alpha^1 - \alpha^0}{2} \sin \frac{\alpha}{2} \right) du \\ &= \arccos \left(\left(\int_0^{2\pi} \sqrt{r_0 r_1} \cos \frac{\alpha^1 - \alpha^0}{2} du \right)^2 + \left(\int_0^{2\pi} \sqrt{r_0 r_1} \sin \frac{\alpha^1 - \alpha^0}{2} du \right)^2 \right)^{1/2}. \end{split}$$

The distance on $B_{i,\text{op}}$ is the infimum of this expression over all changes of coordinate for c^0 . Assuming that c^0 and c^1 are originally parametrized with $1/2\pi$ times arc-length so that $r_0 \equiv 1/2\pi$, $r_1 \equiv 1/2\pi$, this is

(4)
$$D_{\text{op,diff}}(c^0, c^1) = \arccos \sup_{\phi} \frac{1}{2\pi} \int_0^{2\pi} \sqrt{\phi_{\theta}} \cos \frac{\alpha^1 \circ \phi - \alpha^0}{2} d\theta$$

and modulo rotations

$$\begin{split} D_{\text{op,diff,rot}}(c^0,c^1) &= \arccos\sup_{\phi} \left(\left(\frac{1}{2\pi} \int_0^{2\pi} \sqrt{\phi_{\theta}} \cos\frac{\alpha^1 \circ \phi - \alpha^0}{2} \, d\theta \right)^2 \right. \\ &+ \left(\frac{1}{2\pi} \int_0^{2\pi} \sqrt{\phi_{\theta}} \sin\frac{\alpha^1 \circ \phi - \alpha^0}{2} \, d\theta \right)^2 \right)^{1/2}. \end{split}$$

The supremum in both expressions is taken over all increasing bijections $\phi \in C^{\infty}([0, 2\pi], [0, 2\pi])$.

To shorten these formulae, we will use the following notation. Define

$$\begin{split} C_{-}(\phi) &= \frac{1}{2\pi} \int_{0}^{2\pi} \sqrt{\phi_{\theta}} \cos \frac{\alpha^{1} \circ \phi - \alpha^{0}}{2} \, d\theta, \\ S_{-}(\phi) &= \frac{1}{2\pi} \int_{0}^{2\pi} \sqrt{\phi_{\theta}} \sin \frac{\alpha^{1} \circ \phi - \alpha^{0}}{2} \, d\theta. \end{split}$$

Then we have

$$\begin{split} D_{\text{op,diff}} &= \inf_{\phi} \arccos(C_{-}(\phi)), \\ D_{\text{op,diff,rot}} &= \inf_{\phi} \arccos\left(\sqrt{(C_{-}(\phi))^2 + (S_{-}(\phi))^2}\right). \end{split}$$

4.2. Problems with the existence of geodesics

These expressions give very explicit descriptions of distance and geodesics. We have already noted, however, that even if both (e^0, f^0) and (e^1, f^1) belong to \mathbf{S}^0 , the same property is not guaranteed at each point of the geodesic. $e(\alpha, t) = f(\alpha, t) = 0$ happens for some t whenever $(e^0(\alpha), f^0(\alpha))$ and $(e^1(\alpha), f^1(\alpha))$ are collinear with opposite orientations. This is not likely to happen for geodesics joining nearby points. When it does happen, it is usually a stable phenomenon: for example, if the geodesic crosses $\mathbf{S} - \mathbf{S}^0$ transversally, as illustrated in Figure 1, then this happens for all nearby geodesics too. Note that this means that the geodesic spray on $\mathrm{Imm}_{\mathrm{op}}$ is not surjective. In fact, any geodesic on $\mathrm{Imm}_{\mathrm{op}}$ comes from a great circle on \mathbf{S}^0 and if it crosses $\mathbf{S} - \mathbf{S}^0$, it leaves $\mathrm{Imm}_{\mathrm{op}}$.

When we pass to the quotient by reparametrizations, another question arises: does the inf over reparametrizations exist? or equivalently is there is a *horizontal* geodesic joining any two open curves? In fact, there need not be any such geodesic even if you allow it to cross $\mathbf{S} - \mathbf{S}^0$. In general, to obtain a geodesic minimizing distance between two open curves, the curves themselves must be given parametrizations with zero velocity somewhere, i.e. they may need to be lifted to points in $\mathbf{S} - \mathbf{S}^0$. This is best illustrated by the special case in which c^1 is the line segment from 0


This is best illustrated by the special case in which c^1 is the line segment from 0 to 1, namely $e^1 + if^1 = 1/\sqrt{\pi}$, $\alpha^1 \equiv 0$. The curve c^0 can be arbitrary. Then the reparametrization ϕ which minimizes distance is the one which maximizes

$$\int_0^{2\pi} \sqrt{\phi_\theta} \cos \frac{\alpha^0}{2} \, d\theta.$$

This variational problem is easy to solve: the optimal ϕ is given by

$$\phi(u) = 2\pi \int_0^u \max\left(\cos\frac{\alpha^0}{2}, 0\right)^2 / \int_0^{2\pi} \max\left(\cos\frac{\alpha^0}{2}, 0\right)^2.$$

Note that ϕ is *not* in general a diffeomorphism: it is constant on intervals where $\cos(\alpha^0/2) \le 0$. Its graph is a monotone relation in the sense of Section 3.5. In fact, it is easy to see that monotone relations enjoy a certain compactness, so that the inf over reparametrizations is always achieved by a monotone relation. Assuming α^0 is represented by a continuous function for which $-2\pi < \alpha^0(u) < 2\pi$, the result is that the places on



100-fold blow-up middle

FIG. 2. This is a geodesic of open curves running from the curve with the kink at the top left to the straight line on the bottom right. A blow up of the next to last curve is shown to reveal that the kink never goes away – it merely shrinks. Thus this geodesic is not continuous in the C^1 -topology on $B_{\rm op}$. The straight line is parametrized so that it stops for a whole interval of time when it hits the middle point and thus it is C^1 -continuous in Imm_{op}.

the curve c^0 where $|\alpha^0(u)| > \pi$ get squashed to points on the line segment. The result is that this limit geodesic is not actually a path in the space B of smooth curves. Figure 2 illustrates this effect.

The general problem of maximizing the functional

$$U(\phi) = \frac{1}{2\pi} \int_0^{2\pi} \sqrt{\phi_{\theta}} \cos \frac{\alpha^1 \circ \phi - \alpha^0}{2} d\theta$$

with respect to increasing functions ϕ has been addressed in [17]. Existence of solutions can be shown in the class of monotone relations, or equivalently, functions ϕ that take the form $\phi(s) = \mu([0, s))$ for some positive measure μ on $[0, 2\pi]$ with total mass less than or equal to 2π (ϕ_{θ} being replaced by the Radon–Nikodym derivative of μ in the definition of U). The optimal ϕ is a diffeomorphism as soon as $\cos((\alpha^1(u) - \alpha^0(v))/2) > 0$ whenever |u - v| is smaller than a constant (which depends on α^0 and α^1). More details can be found in [17].

It is easy to show that maximizing U is equivalent to maximizing

$$U^{+}(\phi) = \frac{1}{2\pi} \int_{0}^{2\pi} \sqrt{\phi_{\theta}} \max\left(\cos\frac{\alpha^{1} \circ \phi - \alpha^{0}}{2}, 0\right) d\theta$$

because one can always modify ϕ on intervals on which $\cos((\alpha^1 \circ \phi - \alpha^0)/2) < 0$ to ensure that $\phi_\theta d\theta = 0$. In [18], it is proposed to maximize

$$\bar{U}(\phi) = \frac{1}{2\pi} \int_0^{2\pi} \sqrt{\phi_{\theta}} \left| \cos \frac{\alpha^1 \circ \phi - \alpha^0}{2} \right| d\theta.$$

This corresponds to replacing the lift e(u) + if(u) by $\sigma(u)(e(u) + if(u))$ where $\sigma(u) = \pm$ for all u, but this is beyond the scope of this paper.

4.3. Neretin geodesics on Gr(2, V)

The integrated path-length distance and explicit geodesics can be found in any Grassmannian using *Jordan angles* [13] as follows: If W_0 , $W_1 \subset V$ are two 2-dimensional subspaces the singular value decomposition of the orthogonal projection p of W_0 to W_1 gives orthonormal bases $\{e^0, f^0\}$ of W_0 and $\{e^1, f^1\}$ of W_1 such that $p(e^0) = \lambda_e e^1$, $p(f^0) = \lambda_f f^1$, $e^0 \perp f^1$ and $f^0 \perp e^1$, where $0 \leq \lambda_f$, $\lambda_e \leq 1$. Write $\lambda_e = \cos(\psi_e)$, $\lambda_f = \cos(\psi_f)$. Then ψ_e , ψ_f are the Jordan angles, $0 \leq \psi_e$, $\psi_f \leq \pi/2$. The global metric is given by

$$d(W^0, W^1) = \sqrt{\psi_e^2 + \psi_f^2}$$

and the geodesic by

(5)
$$W(t) = \begin{cases} e(t) = \frac{\sin((1-t)\psi_e)e^0 + \sin(t\psi_e)e^1}{\sin\psi_e}, \\ f(t) = \frac{\sin((1-t)\psi_f)f^0 + \sin(t\psi_f)f^1}{\sin\psi_f} \end{cases}.$$

We apply this now in order to compute the distance between the curves in the two spaces $\mathrm{Imm_{ev}}/(\mathrm{sim})$ and $\mathrm{Imm_{od}}/(\mathrm{sim})$, as well as in the unparametrized quotients $B_{i,\mathrm{ev}}/(\mathrm{sim})$ and $B_{i,\mathrm{od}}/(\mathrm{sim})$. We write as above $\partial_{\theta}c^0 = r_0(\theta)e^{i\alpha^0(\theta)}$ and $\partial_{\theta}c^1 = r_1(\theta)e^{i\alpha^1(\theta)}$. We put

$$\bar{e}^0 = \sqrt{2r_0} \cos \frac{\alpha^0}{2}, \quad \bar{f}^0 = \sqrt{2r_0} \sin \frac{\alpha^0}{2},$$

$$\bar{e}^1 = \sqrt{2r_1} \cos \frac{\alpha^1}{2}, \quad \bar{f}^1 = \sqrt{2r_1} \sin \frac{\alpha^1}{2},$$

thus lifting these curves to 2-planes in the Grassmannian. The 2×2 matrix of the orthogonal projection from the space $\{\bar{e}^0,\,\bar{f}^0\}$ to $\{\bar{e}^1,\,\bar{f}^1\}$ in these bases is

$$M(c^{0}, c^{1}) = \begin{pmatrix} \int_{S^{1}} 2\sqrt{r^{0}r^{1}} \cos \frac{\alpha^{0}}{2} \cos \frac{\alpha^{1}}{2} d\theta & \int_{S^{1}} 2\sqrt{r^{0}r^{1}} \cos \frac{\alpha^{0}}{2} \sin \frac{\alpha^{1}}{2} d\theta \\ \int_{S^{1}} 2\sqrt{r^{0}r^{1}} \sin \frac{\alpha^{0}}{2} \cos \frac{\alpha^{1}}{2} d\theta & \int_{S^{1}} 2\sqrt{r^{0}r^{1}} \sin \frac{\alpha^{0}}{2} \sin \frac{\alpha^{1}}{2} d\theta \end{pmatrix}.$$

It will be convenient to use the notations

$$C_{\pm} := \int_{S^1} \sqrt{r^0 r^1} \cos \frac{\alpha^0 \pm \alpha^1}{2} d\theta = \frac{1}{2} (M(c^0, c^1)_{11}) \mp M(c^0, c^1)_{22}),$$

$$S_{\pm} := \int_{S^1} \sqrt{r^0 r^1} \sin \frac{\alpha^0 \pm \alpha^1}{2} d\theta = \frac{1}{2} (M(c^0, c^1)_{21} \pm M(c^0, c^1)_{12}).$$

We have to diagonalize this matrix by rotating the curve c^0 by a constant angle β^0 , i.e., the basis $\{\bar{e}^0, \bar{f}^0\}$ by the angle $\beta^0/2$; and similarly the curve c^1 by a constant angle β^1 . So

we have to replace α^0 by $\alpha^0 - \beta^0$ and α^1 by $\alpha^1 - \beta^1$ in such a way that

(6)
$$0 = \int_{S^1} \sqrt{r^0 r^1} \sin\left(\frac{(\alpha^0 - \beta^0) \pm (\alpha^1 - \beta^1)}{2}\right) d\theta \quad \text{(for both signs)}$$
$$= S_{\pm} \cos\frac{\beta^0 \pm \beta^1}{2} - C_{\pm} \sin\frac{\beta^0 \pm \beta^1}{2}.$$

Thus

$$\beta_0 \pm \beta_1 = 2 \arctan(S_{\pm}/C_{\pm}).$$

In the newly aligned bases, the diagonal elements of $M(c^0, c^1)$ will be the cosines of the Jordan angles. But even without preliminary diagonalization, the following lemma gives you a formula for them:

LEMMA. If $M = \begin{pmatrix} a & b \\ c & d \end{pmatrix}$ and $C_{\pm} = \frac{1}{2}(a \mp d)$, $S_{\pm} = \frac{1}{2}(c \pm b)$, then the singular values of M are $\sqrt{C_{-}^2 + S_{-}^2} \pm \sqrt{C_{+}^2 + S_{+}^2}.$

The proof is straightforward. This gives the formula

(7)
$$D_{\text{od,rot}}(c^0, c^1)^2 = \arccos^2\left(\sqrt{S_+^2 + C_+^2} + \sqrt{S_-^2 + C_-^2}\right) + \arccos^2\left(\sqrt{S_-^2 + C_-^2} - \sqrt{S_+^2 + C_+^2}\right)$$

This is the distance in the space $\mathrm{Imm}_{\mathrm{od}}(S^1,\mathbb{C})/(\mathrm{transl},\mathrm{rot.},\mathrm{scalings})$.

4.4. Horizontal Neretin distances

If we want the distance in the quotient space $B_{i,\mathrm{od}}/(\mathrm{transl},\mathrm{rot.},\mathrm{scalings})$ by the group $\mathrm{Diff}(S^1)$ we have to take the infimum of (7) over all reparametrizations. To simplify the formulas that follow, we can assume that the initial curves c^0 , c^1 are parametrized by arclength so that $r^0 \equiv r^1 \equiv 1/2\pi$. Then consider a reparametrization $\phi \in \mathrm{Diff}(S^1)$ of one of the two curves, say $c^0 \circ \phi$:

(8)
$$D_{\text{sim,diff}}(c^0, c^1)^2 = \inf_{\phi}(\arccos^2(\lambda_e(c^0 \circ \phi, c^1)) + \arccos^2(\lambda_f(c^0 \circ \phi, c^1)))$$

where now

$$\lambda_{e}(c^{0} \circ \phi, c^{1}) = \sqrt{S_{-}^{2}(\phi) + C_{-}^{2}(\phi)} + \sqrt{S_{+}^{2}(\phi) + C_{+}^{2}(\phi)},$$

$$\lambda_{f}(c^{0} \circ \phi, c^{1}) = \sqrt{S_{-}^{2}(\phi) + C_{-}^{2}(\phi)} - \sqrt{S_{+}^{2}(\phi) + C_{+}^{2}(\phi)},$$

$$S_{\pm}(\phi) := \frac{1}{2\pi} \int_{S^{1}} \sqrt{\phi_{\theta}} \sin \frac{(\alpha^{0} \circ \phi) \pm \alpha^{1}}{2} d\theta,$$

$$C_{\pm}(\phi) := \frac{1}{2\pi} \int_{S^{1}} \sqrt{\phi_{\theta}} \cos \frac{(\alpha^{0} \circ \phi) \pm \alpha^{1}}{2} d\theta.$$

To describe the inf, we can use the fact that geodesics on the space of curves are the horizontal geodesics in the space of immersions. Consider the geodesic $t \mapsto \{e(t), f(t)\}$ in $\mathbf{Gr}(2, V)$ described in (5), for

$$e^{0} = \sqrt{\frac{\phi_{\theta}}{\pi}} \cos \frac{(\alpha^{0} \circ \phi) - \beta^{0}}{2}, \qquad e^{1} = \frac{1}{\sqrt{\pi}} \cos \frac{\alpha^{1} - \beta^{1}}{2},$$
$$f^{0} = \sqrt{\frac{\phi_{\theta}}{\pi}} \sin \frac{(\alpha^{0} \circ \phi) - \beta^{0}}{2}, \qquad f^{1} = \frac{1}{\sqrt{\pi}} \sin \frac{\alpha^{1} - \beta^{1}}{2},$$

where the rotations β^0 and β^1 must be computed from $c^0 \circ \phi$ and c^1 . Note that

$$\begin{split} e_{\theta}^{0} &= \frac{\phi_{\theta\theta}}{2\sqrt{\pi\phi_{\theta}}}\cos\frac{(\alpha^{0}\circ\phi)-\beta^{0}}{2} - \frac{1}{2\sqrt{\pi}}\phi_{\theta}^{3/2}(\alpha_{\theta}^{0}\circ\phi)\sin\frac{(\alpha^{0}\circ\phi)-\beta^{0}}{2}, \\ e_{\theta}^{1} &= \frac{-1}{2\sqrt{\pi}}\alpha_{\theta}^{1}\sin\frac{\alpha^{1}-\beta^{1}}{2}, \\ f_{\theta}^{0} &= \frac{\phi_{\theta\theta}}{2\sqrt{\pi\phi_{\theta}}}\sin\frac{(\alpha^{0}\circ\phi)-\beta^{0}}{2} + \frac{1}{2\sqrt{\pi}}\phi_{\theta}^{3/2}(\alpha_{\theta}^{0}\circ\phi)\cos\frac{(\alpha^{0}\circ\phi)-\beta^{0}}{2}, \\ f_{\theta}^{1} &= \frac{1}{2\sqrt{\pi}}\alpha_{\theta}^{1}\cos\frac{\alpha^{1}-\beta^{1}}{2}. \end{split}$$

If the Jordan angles are ψ_e and ψ_f , then the tangent vector to the geodesic $t \mapsto W(t)$ at t = 0 is described by

$$e_t(0) = \partial_t|_0 e = \frac{\psi_e}{\sin\psi_e}(e^1 - \cos\psi_e \cdot e^0), \quad f_t(0) = \partial_t|_0 f = \frac{\psi_f}{\sin\psi_f}(f^1 - \cos\psi_f \cdot f^0).$$

By 3.2 the geodesic is perpendicular to all $Diff(S^1)$ -orbits if and only if the sum of Wronskians vanishes:

$$\begin{split} 0 &= W_{\theta}(e^{0}, e_{t}(0)) + W_{\theta}(f^{0}, f_{t}(0)) \\ &= e^{0} \frac{\psi_{e}}{\sin \psi_{e}} (e^{1}_{\theta} - \cos \psi_{e} \cdot e^{0}_{\theta}) - e^{0}_{\theta} \frac{\psi_{e}}{\sin \psi_{e}} (e^{1} - \cos \psi_{e} \cdot e^{0}) \\ &+ f^{0} \frac{\psi_{f}}{\sin \psi_{f}} (f^{1}_{\theta} - \cos \psi_{f} \cdot f^{0}_{\theta}) - f^{0}_{\theta} \frac{\psi_{f}}{\sin \psi_{f}} (f^{1} - \cos \psi_{f} \cdot f^{0}) \\ &= \frac{\psi_{e}}{\sin \psi_{e}} W_{\theta}(e^{0}, e^{1}) + \frac{\psi_{f}}{\sin \psi_{f}} W_{\theta}(f^{0}, f^{1}) \\ &= -\frac{1}{\sqrt{\phi_{\theta}}} \left\{ \phi_{\theta\theta} \left(\frac{\psi_{e}}{\sin \psi_{e}} \cos \frac{(\alpha^{0} \circ \phi) - \beta^{0}}{2} \cos \frac{\alpha^{1} - \beta^{1}}{2} + \frac{\psi_{f}}{\sin \psi_{f}} \sin \frac{(\alpha^{0} \circ \phi) - \beta^{0}}{2} \sin \frac{\alpha^{1} - \beta^{1}}{2} \right) \right. \\ &- \phi_{\theta} \alpha_{\theta}^{1} \left(\frac{\psi_{e}}{\sin \psi_{e}} \cos \frac{(\alpha^{0} \circ \phi) - \beta^{0}}{2} \sin \frac{\alpha^{1} - \beta^{1}}{2} - \frac{\psi_{f}}{\sin \psi_{f}} \sin \frac{(\alpha^{0} \circ \phi) - \beta^{0}}{2} \cos \frac{\alpha^{1} - \beta^{1}}{2} \right) \\ &+ \phi_{\theta}^{2} (\alpha_{\theta}^{0} \circ \phi) \left(\frac{\psi_{e}}{\sin \psi_{e}} \sin \frac{(\alpha^{0} \circ \phi) - \beta^{0}}{2} \cos \frac{\alpha^{1} - \beta^{1}}{2} - \frac{\psi_{f}}{\sin \psi_{f}} \cos \frac{(\alpha^{0} \circ \phi) - \beta^{0}}{2} \sin \frac{\alpha^{1} - \beta^{1}}{2} \right) \right\}. \end{split}$$

This is an ordinary differential equation for ϕ which is coupled to the (integral) equations for calculating the β 's as functions of ϕ . If it is non-singular (i.e., the coefficient function of $\phi_{\theta\theta}$ does not vanish for any θ) then there is a solution ϕ , at least locally. But the non-existence of the inf described for open curves above will also affect closed curves, and global solutions may actually not exist. However, for closed curves that do not double back on themselves too much, as we will see, geodesics do seem to usually exist.

Note that the geodesic distance between distinct curves is always positive. Since we have noticed in Section 1 that path lengths are always larger than the L^{∞} distance, the lower bound obtained after reparametrization is the Fréchet distance.

4.5. An example

Geodesics in the sphere are great circles, which go all the way around the sphere and are always closed geodesics. In the case of the Grassmannian, using the Jordan angle basis, the geodesic can be continued indefinitely using formula (5) above. In fact, it will be a *closed* geodesic if the Jordan angles ψ_e , ψ_f are commensurable. It is interesting to look at an example to see what sort of immersed curves arise, for example, at the antipodes to the point representing the unit circle. To do this, we take $c^0(\theta) = e^{i\theta}/2\pi$ to be the circle of unit length, giving the orthonormal basis $e^0 = \cos(\theta/2)/\sqrt{\pi}$, $f^0 = \sin(\theta/2)/\sqrt{\pi}$. We want e^1 , f^1 to lie in a direction horizontal with respect to these and the simplest choice satisfying the Wronskian condition is

$$e^{1} + if^{1} = \frac{e^{i\theta/2}}{\sqrt{\pi}} \left(\frac{\cos(2\theta)}{2} - i\sin(2\theta)\right).$$

The result is shown in Figure 3.

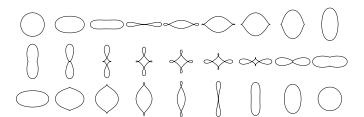


FIG. 3. A great circle geodesic on $B_{\rm od}$. The geodesic begins at the circle at the top left, runs from left to right, then to the second row and finally the third. It leaves $B_{\rm od}$ twice: at the top right and bottom left, in both of which the singularity of Figure 1 occurs in two places. The index of the curve changes from +1 to -3 in the middle row. See text.

5. SECTIONAL CURVATURE

We compute, in this section, the sectional curvature of $B_{i,od}/(\sin)$ (i.e., translations, rotations, scaling). We first compute the sectional curvature on the Grassmannian which is non-negative (but vanishes on many planes) and conclude from O'Neill's formula [14] that the sectional curvature on $B_i/(\sin)$ is non-negative. But since the O'Neill correction

term is difficult to compute in this setting we also do it in a more explicit way, computing first the curvature on the Stiefel manifold by Gauss' equation, then carrying it over to Imm/(transl). Since this is an open subset in a Fréchet space, the O'Neill correction term can be computed more easily on Imm/(transl) and so we finally get a more explicit formula for the sectional curvature on B_i /(transl).

5.1. Sectional curvature on Gr(2, V)

Let $W \in \mathbf{Gr}(2, V)$ be a fixed 2-plane which we identify again with \mathbb{R}^2 . Let $\eta: V \to V$ be the isomorphism which equals -1 on W and 1 on W^{\perp} satisfying $\eta = \eta^{-1}$. Then the Grassmannian is the symmetric space $O(V)/(O(W) \times O(W^{\perp}))$ with the involutive automorphism $\sigma: O(V) \to O(V)$ given by $\sigma(U) = \eta U \eta$. For the Lie algebra in the $V = W \oplus W^{\perp}$ -decomposition we have

$$\begin{pmatrix} -1 & 0 \\ 0 & 1 \end{pmatrix} \begin{pmatrix} x & -y^T \\ y & U \end{pmatrix} \begin{pmatrix} -1 & 0 \\ 0 & 1 \end{pmatrix} = \begin{pmatrix} x & y^T \\ y & U \end{pmatrix}$$

Here $x \in L(W, W)$, $y \in L(W, W^{\perp})$. The fixed point group is $O(V)^{\sigma} = O(W) \times O(W^{\perp})$. The reductive decomposition $\mathfrak{g} = \mathfrak{k} + \mathfrak{p}$ is given by

$$\left\{ \begin{pmatrix} x & -y^T \\ y & U \end{pmatrix} \right\} = \left\{ \begin{pmatrix} x & 0 \\ 0 & U \end{pmatrix} : x \in \mathfrak{so}(2) \right\} + \left\{ \begin{pmatrix} 0 & -y^T \\ y & 0 \end{pmatrix} : y \in L(W, W^{\perp}) \right\}.$$

Let $\pi: O(V) \to O(V)/(O(W) \times O(W^{\perp})) = \mathbf{Gr}(2, V)$ be the quotient projection. Then $T_e\pi: \mathfrak{p} \to T_o \mathbf{Gr}$ is an isomorphism, and the O(V)-invariant Riemannian metric on $\mathbf{Gr}(2, V)$ is given by

$$G_o^{\mathbf{Gr}}(T_e\pi.Y_1, T_e\pi.Y_2) = -\frac{1}{2}\operatorname{tr}(Y_1Y_2) = -\frac{1}{2}\operatorname{tr}\begin{pmatrix} 0 & -y_1^T \\ y_1 & 0 \end{pmatrix}\begin{pmatrix} 0 & -y_2^T \\ y_2 & 0 \end{pmatrix}$$

$$= -\frac{1}{2}\operatorname{tr}\begin{pmatrix} -y_1^T y_2 & 0 \\ 0 & -y_1y_2^T \end{pmatrix} = \frac{1}{2}\operatorname{tr}_W(y_1^T y_2) + \frac{1}{2}\operatorname{tr}_{W^{\perp}}(y_1y_2^T)$$

$$= \operatorname{tr}_W(y_1^T y_2) = \langle y_1(e_1), y_2(e_1)\rangle_{W^{\perp}} + \langle y_1(e_2), y_2(e_2)\rangle_{W^{\perp}}$$

for $Y_1, Y_2 \in \mathfrak{p}$, where e_1, e_2 is an orthonormal base of W. By the general theory of symmetric spaces [6], the curvature is given by

$$\begin{split} R_o^{\mathbf{Gr}}(T_e\pi.Y_1, T_e\pi.Y_2)T_e\pi.Y_1 &= T_e\pi.[[Y_1, Y_2], Y_1], \\ &\left[\begin{pmatrix} 0 & -y_1^T \\ y_1 & 0 \end{pmatrix}, \begin{pmatrix} 0 & -y_2^T \\ y_2 & 0 \end{pmatrix}\right] = \begin{pmatrix} -y_1^T y_2 + y_2^T y_1 \\ 0 & -y_1 y_2^T + y_2 y_1^T \end{pmatrix}, \\ &\left[\left[\begin{pmatrix} 0 & -y_1^T \\ y_1 & 0 \end{pmatrix}, \begin{pmatrix} 0 & -y_2^T \\ y_2 & 0 \end{pmatrix}\right], \begin{pmatrix} 0 & -y_1^T \\ y_1 & 0 \end{pmatrix}\right] \\ &= \begin{bmatrix} \begin{pmatrix} -y_1^T y_2 + y_2^T y_1 & 0 \\ 0 & -y_1 y_2^T + y_2 y_1^T \end{pmatrix}, \begin{pmatrix} 0 & -y_1^T \\ y_1 & 0 \end{pmatrix}\right] \\ &= \begin{pmatrix} 0 & 2y_1^T y_2 y_1^T - y_2^T y_1 y_1^T - y_1^T y_1 y_2^T \\ -2y_1 y_2^T y_1 + y_2 y_1^T y_1 + y_1 y_1^T y_2 & 0 \end{pmatrix}. \end{split}$$

For the sectional curvature we have (where we assume that Y_1 , Y_2 are orthonormal):

$$\begin{split} k_{\mathrm{span}(Y_1,Y_2)}^{\mathbf{Gr}(2,V)} &= -B(Y_2,[[Y_1,Y_2],Y_1]) = \mathrm{tr}_W(y_2^T y_2 y_1^T y_1 + y_2^T y_1 y_1^T y_2 - 2 y_2^T y_1 y_2^T y_1) \\ &= \frac{1}{2} \operatorname{tr}_W((y_2^T y_1 - y_1^T y_2)^T (y_2^T y_1 - y_1^T y_2)) \\ &\quad + \frac{1}{2} \operatorname{tr}_{W^{\perp}}((y_2 y_1^T - y_1 y_2^T)^T (y_2 y_1^T - y_1 y_2^T)) \\ &= \frac{1}{2} \|y_2^T y_1 - y_1^T y_2\|_{L^2(W,W)}^2 + \frac{1}{2} \|y_2 y_1^T - y_1 y_2^T\|_{L^2(W^{\perp},W^{\perp})}^2 \geq 0. \end{split}$$

where L^2 stands for the space of Hilbert–Schmidt operators. Note that there are many orthonormal pairs Y_1 , Y_2 on which sectional curvature vanishes and that its maximum value 2 is attained when y_i are isometries and $y_2 = Jy_1$ where J is rotation through angle $\pi/2$ in the image plane of y_1 .

5.2. Sectional curvature on Imm/(sim)

The curvature formula can be rewritten by 'lowering the indices' which will make it much easier to express in terms of the immersion c. Fix an orthonormal basis e, f of W and let $\delta e_k = y_k(e)$, $\delta f_k = y_k(f)$. For $x, y \in W^{\perp}$, we use the notation $x \wedge y = x \otimes y - y \otimes x \in W^{\perp} \otimes W^{\perp}$. Then

$$k_{\mathrm{span}(Y_1,Y_2)}^{\mathbf{Gr}(2,V)} = (\langle \delta e_1, \delta f_2 \rangle - \langle \delta e_2, \delta f_1 \rangle)^2 + \frac{1}{2} \|\delta e_1 \wedge \delta e_2 + \delta f_1 \wedge \delta f_2\|^2.$$

To check this, note that $y_2^T y_1 - y_1^T y_2$ is given by a skew-symmetric 2×2 matrix whose off-diagonal entry is just $\langle \delta e_1, \delta f_2 \rangle - \langle \delta e_2, \delta f_1 \rangle$, and this identifies the first terms in the two formulas for k. On the other hand, $y_2 y_1^T$ is given by a matrix of rank 2 on the infinite-dimensional space W^{\perp} . In view of $W^{\perp} \otimes W^{\perp} \subset L(W^{\perp}, W^{\perp})$ it is the 2-tensor $\delta e_1 \otimes \delta e_2 + \delta f_1 \otimes \delta f_2$. Skew-symmetrizing, we identify the second terms in the two expressions for k.

Going over to the immersion c, the tangent vector $\delta e_k + i \delta f_k$ to \mathbf{Gr} becomes the tangent vector $h_k = \delta c = \int (\delta e_k + i \delta f_k)(e + i f) d\theta$ to Imm/(sim). To express the first term in the curvature, we have:

PROPOSITION.

$$\langle \delta e_1, \delta f_2 \rangle - \langle \delta e_2, \delta f_1 \rangle = \int_C \det(D_s h_1, D_s h_2) ds.$$

PROOF. We have

$$D_s(h_k) = \frac{(e+if)(\delta e_k + i\delta f_k)}{e^2 + f^2},$$

hence

$$\det(D_s h_1, D_s h_2) = \operatorname{Im}(\overline{D_s h_1}, D_s h_2) = \frac{\operatorname{Im}((\delta e_1 - i \delta f_1)(\delta e_2 + i \delta f_2))}{e^2 + f^2},$$

hence

$$\int_C \det(D_s h_1, D_s h_2) ds = \int_{S^1} (\delta e_1 \delta f_2 - \delta e_2 \delta f_1) d\theta. \quad \Box$$

The second term is not quite so compact: because it is a norm on $W^{\perp} \otimes W^{\perp}$, it requires double integrals over $C \times C$, not just a simple integral over C. We use the notation as above $c(\theta) = r(\theta)e^{i\alpha(\theta)}$. Then we have:

PROPOSITION.

$$\begin{split} \|\delta e_1 \wedge \delta e_2 + \delta f_1 \wedge \delta f_2\|^2 &= \text{term1} + \text{term2}, \\ \text{term1} &= \iint\limits_{C \times C} \frac{1 + \cos(\alpha(x) - \alpha(y))}{2} \cdot \left(\frac{\langle D_s h_1(x), D_s h_2(y) \rangle}{-\langle D_s h_2(x), D_s h_1(y) \rangle} \right)^2 ds(x) \, ds(y), \\ \text{term2} &= \iint\limits_{C \times C} \frac{1 - \cos(\alpha(x) - \alpha(y))}{2} \cdot \left(\frac{\det(D_s h_1(x), D_s h_2(y))}{-\det(D_s h_2(x), D_s h_1(y))} \right)^2 ds(x) \, ds(y). \end{split}$$

PROOF. Using r and α , we have $\sqrt{r}e^{-i\alpha/2}D_sh_k = \delta e_k + i\delta f_k$, hence

$$\sqrt{r(x)r(y)}e^{i(\alpha(x)-\alpha(y))/2}\overline{D_sh_1(x)}D_sh_2(y) = \delta e_1(x)\delta e_2(y) + \delta f_1(x)\delta f_2(y) + i(\cdots).$$

Skew-symmetrizing in the two vectors h_1 , h_2 , we get

$$\sqrt{r(x)r(y)}\operatorname{Re}\left\{e^{i(\alpha(x)-\alpha(y))/2}(\overline{D_sh_1(x)}D_sh_2(y)-\overline{D_sh_2(x)}D_sh_1(y))\right\}$$

$$=\delta e_1(x)\delta e_2(y)-\delta e_2(x)\delta e_1(y)+\delta f_1(x)\delta f_2(y)-\delta f_2(x)\delta f_1(y).$$

Squaring and integrating over $S^1 \times S^1$, the right hand side becomes $\|\delta e_1 \wedge \delta e_2 + \delta f_1 \wedge \delta f_2\|^2$. On the left, first write $\text{Re}(e^{i(\alpha(x)-\alpha(y))/2}(\cdots))$ as the sum of $\cos((\alpha(x)-\alpha(y))/2)\text{Re}(\cdots)$ and $-\sin((\alpha(x)-\alpha(y))/2)\text{Im}(\cdots)$. Then when we square and integrate, the cross term drops out because it is odd when x, y are reversed. \Box

We therefore obtain the expression of the curvature in Imm/(sim):

(9)
$$k_{\text{span}(h_{1},h_{2})}^{\text{Imm}/(\text{sim})} = \left(\int_{C} \det(D_{s}h_{1}, D_{s}h_{2}) \, ds \right)^{2}$$

$$+ \iint_{C \times C} \frac{1 + \cos(\alpha(x) - \alpha(y))}{2} \cdot \left(\frac{\langle D_{s}h_{1}(x), D_{s}h_{2}(y) \rangle}{-\langle D_{s}h_{2}(x), D_{s}h_{1}(y) \rangle} \right)^{2} \, ds(x) \, ds(y)$$

$$+ \iint_{C \times C} \frac{1 - \cos(\alpha(x) - \alpha(y))}{2} \cdot \left(\frac{\det(D_{s}h_{1}(x), D_{s}h_{2}(y))}{-\det(D_{s}h_{2}(x), D_{s}h_{1}(y))} \right)^{2} \, ds(x) \, ds(y).$$

A major consequence of the calculation for the curvature on the Grassmannian is:

5.3. Theorem. The sectional curvature on $B_i/(\sin)$ is non-negative.

PROOF. We apply O'Neill's formula [14] to the Riemannian submersion

$$\pi: \mathbf{Gr}^{0} \to \mathbf{Gr}^{0} / U(V) \cong B_{i} / \mathrm{Diff}^{+}(S^{1}),$$

$$k_{\pi(W)}^{\mathbf{Gr}^{0} / U(V)}(X, Y) = k_{W}^{\mathbf{Gr}^{0}}(X^{\mathrm{hor}}, Y^{\mathrm{hor}}) + \frac{3}{4} \|[X^{\mathrm{hor}}, Y^{\mathrm{hor}}]^{\mathrm{ver}}\|_{W}\|^{2} \geq 0,$$

where X^{hor} is a horizontal vector field projecting to a vector field X at $\pi(W)$; similarly for Y. The horizontal and vertical projections exist and are pseudodifferential operators (see 5.6).

5.4. Sectional curvature on St(2, V)

The Stiefel manifold is not a symmetric space (as the Grassmannian); it is a homogeneous Riemannian manifold. This can be used to compute its sectional curvature. But the following procedure is simpler:

For $(e, f) \in V^2$ we consider the functions

$$Q_1(e, f) = \frac{1}{2} ||e||^2, \quad Q_2(e, f) = \frac{1}{2} ||f||^2, \quad Q_3(e, f) = \frac{1}{\sqrt{2}} \langle e, f \rangle.$$

Then $\mathbf{St}(2, V)$ is the codimension 3 submanifold of V^2 defined by the equations $Q_1 = Q_2 = 1/2, Q_3 = 0$.

The metric on $\mathbf{St}(2, V)$ is induced by the metric on V^2 . If $\xi_1 = (\delta e_1, \delta f_1)$ and $\xi_2 = (\delta e_2, \delta f_2)$ are tangent vectors at a point in V^2 , we have $\langle \xi_1, \xi_2 \rangle = \langle \delta e_1, \delta e_2 \rangle + \langle \delta f_1, \delta f_2 \rangle$. For a function φ on V^2 its gradient $\operatorname{grad} \varphi$ (if it exists) is given by $\langle \operatorname{grad} \varphi(v), \xi \rangle = d\varphi(v)(\xi) = D_{v,\xi}\varphi$. The following are the gradients of Q_i :

grad
$$Q_1 = (e, 0)$$
, grad $Q_2 = (0, f)$, grad $Q_3 = \frac{1}{\sqrt{2}}(f, e)$,

and these form an orthonormal basis of the normal bundle Nor(**St**) of **St**(2, V). Let ξ_1, ξ_2 be two normal unit vectors tangent to **St**(2, V) at a point (e, f). Since V^2 is flat the sectional curvature of **St**(2, V) is given by the Gauss formula [4]:

$$k_{\text{span}(\xi_1, \xi_2)}^{\mathbf{St}(2, V)} = \langle S(\xi_1, \xi_1), S(\xi_2, \xi_2) \rangle - \langle S(\xi_1, \xi_2), S(\xi_1, \xi_2) \rangle$$

where S denotes the second fundamental form of St(2, V) in V^2 . Moreover, when a manifold is given as the zeros of functions F_k in a flat ambient space whose gradients are orthonormal, the second fundamental form is given by

$$S(X, Y) = \sum_{k} H_{F_k}(X, Y) \cdot \operatorname{grad} F_k$$

where *H* is the Hessian of second derivatives. Given $\xi_1, \xi_2 \in T_{(e,f)}$ **St** with $\xi_i = (\delta e_i, \delta f_i)$, we have:

$$\begin{split} H_{Q_1}(\xi_1,\xi_2) &= \langle \delta e_1, \delta e_2 \rangle, \quad H_{Q_2}(\xi_1,\xi_2) = \langle \delta f_1, \delta f_2 \rangle, \\ H_{Q_3}(\xi_1,\xi_2) &= \frac{1}{\sqrt{2}} (\langle \delta e_1, \delta f_2 \rangle + \langle \delta e_2, \delta f_1 \rangle) \end{split}$$

so that

$$S(\xi_1, \xi_2) = -\langle \delta e_1, \delta e_2 \rangle \operatorname{grad} Q_1 - \langle \delta f_1, \delta f_2 \rangle \operatorname{grad} Q_2 - \frac{1}{\sqrt{2}} (\langle \delta f_1, \delta e_2 \rangle + \langle \delta e_1, \delta f_2 \rangle) \operatorname{grad} Q_3.$$

Finally, the sectional curvature of $\mathbf{St}(2, V)$ for a normal pair of unit vectors ξ, η in $T_{\mathbf{f}}\mathbf{St}(2, V)$ is given by

$$(10) \qquad k_{\operatorname{span}(\xi_{1},\xi_{2})}^{\mathbf{St}(2,V)} = \|\delta e_{1}\|^{2} \|\delta e_{2}\|^{2} + \|\delta f_{1}\|^{2} \|\delta f_{2}\|^{2} + 2\langle \delta e_{1}, \delta f_{1} \rangle \langle \delta e_{2}, \delta f_{2} \rangle$$

$$- \langle \delta e_{1}, \delta e_{2} \rangle^{2} - \langle \delta f_{1}, \delta f_{2} \rangle^{2} - \frac{1}{2} (\langle \delta e_{1}, \delta f_{2} \rangle + \langle \delta f_{1}, \delta e_{2} \rangle)^{2}$$

$$= \frac{1}{2} \|\delta e_{1} \otimes \delta e_{2} - \delta e_{2} \otimes \delta e_{1} + \delta f_{1} \otimes \delta f_{2} - \delta f_{2} \otimes \delta f_{1} \|^{2}$$

$$- \frac{1}{2} (\langle \delta e_{1}, \delta f_{2} \rangle - \langle \delta e_{2}, \delta f_{1} \rangle)^{2}.$$

Comparing this with the curvature for the Grassmannian, we see that the O'Neill factor in this case is $\frac{3}{2}(\langle \delta e_1, \delta f_2 \rangle + \langle \delta f_1, \delta e_2 \rangle)^2$. Moreover, we can write for the curvature of the isometric Imm/(transl, scal)

(11)
$$k_{\text{span}(h_{1},h_{2})}^{\text{Imm/(transl,scal)}} = -\frac{1}{2} \left(\int_{C} \det(D_{s}h_{1}, D_{s}h_{2}) \, ds \right)^{2}$$

$$+ \frac{1}{2} \iint_{C \times C} \frac{1 + \cos(\alpha(x) - \alpha(y))}{2} \cdot \left(\frac{\langle D_{s}h_{1}(x), D_{s}h_{2}(y) \rangle}{-\langle D_{s}h_{2}(x), D_{s}h_{1}(y) \rangle} \right)^{2} \, ds(x) \, ds(y)$$

$$+ \frac{1}{2} \iint_{C \times C} \frac{1 - \cos(\alpha(x) - \alpha(y))}{2} \cdot \left(\frac{\det(D_{s}h_{1}(x), D_{s}h_{2}(y))}{-\det(D_{s}h_{2}(x), D_{s}h_{1}(y))} \right)^{2} \, ds(x) \, ds(y).$$

5.5. Sectional curvature on the unscaled Stiefel manifold

Using the basic mapping Φ , the manifold Imm/(transl) can be identified with the unscaled Stiefel manifold which we view as the following submanifold of V^2 (we do not introduce a systematic notation for it):

(12)
$$M = \{(e, f) \in V^2 \setminus \{(0, 0)\} : ||e||^2 = ||f||^2 \text{ and } \langle e, f \rangle = 0\}$$

equipped with the metric

$$\|(\delta e, \delta f)\|_{(e,f)}^2 = 2 \frac{\|\delta e\|^2 + \|\delta f\|^2}{\|e\|^2 + \|f\|^2}.$$

Consider the diffeomorphism $\Psi : \mathbb{R}^+ \times \mathbf{St}(2, V) \to M$ defined by

$$\Psi(\ell, (e, f)) = (\sqrt{\ell} e, \sqrt{\ell} f) =: (\bar{e}, \bar{f})$$

For $\xi(\delta e, \delta f) \in T_{(e, f)}$ **St** we have

$$T_{(\ell,e,f)}\Psi_{\cdot}(\lambda,\xi) = \left(\frac{\lambda}{2\sqrt{\ell}}e + \sqrt{\ell}\,\delta e, \frac{\lambda}{2\sqrt{\ell}}f + \sqrt{\ell}\,\delta f\right) =: (\bar{\delta}e,\bar{\delta}f).$$

Thus, Ψ is an isometry if $\mathbb{R}^+ \times \mathbf{St}(2, V)$ is equipped with the metric

$$\|(\lambda, \xi)\|_{\ell, (e, f)}^2 = \frac{\lambda^2}{2\ell^2} + \|\delta e\|^2 + \|\delta f\|^2$$

so that M is isometric to the Riemannian product of \mathbb{R}^+ and $\mathbf{St}(2, V)$, taking $\|\lambda\|_{\ell} = |\lambda|/(\sqrt{2}\,\ell)$ for the metric on \mathbb{R}^+ . This implies that the curvature tensor on M is the sum of the tensors on \mathbb{R}^+ (which vanishes) and $\mathbf{St}(2, V)$. Thus, if $\bar{\xi}_i = T_{(\ell, f)}\pi.(\lambda, \xi_i)$, i = 1, 2, with (ξ_1, ξ_1) orthonormal,

$$\begin{split} k_{\mathrm{span}(\bar{\xi}_{1},\bar{\xi}_{2})}^{M} &= \frac{-\langle R_{M}(\bar{\xi}_{1},\bar{\xi}_{2})\bar{\xi}_{1},\bar{\xi}_{2}\rangle}{\|\bar{\xi}_{1}\|^{2}\|\bar{\xi}_{2}\|^{2} - \langle\bar{\xi}_{1},\bar{\xi}_{2}\rangle^{2}} = \frac{-\langle R_{\mathbf{St}}(\xi_{1},\xi_{2})\xi_{1},\xi_{2}\rangle}{\|\bar{\xi}_{1}\|^{2}\|\bar{\xi}_{2}\|^{2} - \langle\bar{\xi}_{1},\bar{\xi}_{2}\rangle^{2}} \\ &= \frac{k_{\mathrm{span}(\xi_{1},\xi_{2})}^{\mathbf{St}}}{\|\bar{\xi}_{1}\|^{2}\|\bar{\xi}_{2}\|^{2} - \langle\bar{\xi}_{1},\bar{\xi}_{2}\rangle^{2}}, \end{split}$$

Note that we have the relations

(13)
$$\delta \bar{e} = \frac{\lambda}{2\sqrt{\ell}} e + \sqrt{\ell} \, \delta e,$$

(14)
$$\delta \bar{f} = \frac{\lambda}{2\sqrt{\ell}} f + \sqrt{\ell} \, \delta f.$$

5.6. O'Neill's formula

For Riemannian submersions, O'Neill formula [14] states that the sectional curvature, in the plane generated by two horizontal vectors, is given by the curvature computed on the space "above" plus a positive correction term given by 3/4 times the squared norm of the vertical projection of the Lie bracket of any horizontal extensions of the two vectors. We now proceed to the computation of this correction for the submersion from Imm/(sim) to $B_i/(\sin b)$.

Because of the simplicity of local charts there, it will be easier to start from Imm/(transl). Let $c \in \text{Imm}$ with $\int_{S^1} c \, ds = 0$. We first compute the vertical projection of a vector $h \in T_c \text{Imm/(transl)}$ for the submersion Imm/(transl) $\to B_i/(\text{sim})$. Vectors in the vertical space at c take the form

$$\tilde{h} = bv + i\alpha c + \beta c$$
.

each generator corresponding (in this order) to the action of diffeomorphisms, rotation and scaling (b is a function and α , β are constants). Denoting h^{\top} the vertical projection of h, and using the fact that $G_c(h, \tilde{h}) = G_c(h^{\top}, \tilde{h})$ for any vertical \tilde{h} , we easily obtain the fact that

$$h^{\top} = bv + i\alpha c + \beta c,$$

with

$$L^{\top}b + \alpha\kappa = v \cdot Lh, \quad \overline{\langle b\kappa \rangle} + \alpha = \overline{\langle D_s h \cdot n \rangle}, \quad \beta = \overline{\langle D_s h \cdot v \rangle},$$

where we have used the following notation: $Lh = -D_s^2 h$, $L^{\top} b = -D_s^2 b + \kappa^2 b$ and, as before,

$$\overline{\langle F \rangle} = \frac{1}{\ell} \int F \, ds.$$

From this, we deduce that b must satisfy

(15)
$$L^{\top}b - \overline{\langle b\kappa \rangle}\kappa = v \cdot Lh - \overline{\langle D_s h \cdot n \rangle}\kappa.$$

The operator L^{\top} is of order two, unbounded, selfadjoint, and positive on $\{f \in L^2(S^1, ds) : \int f \, ds = 0\}$, thus it is invertible on $\{f \in C^{\infty}(S^1, \mathbb{R}) : \int f \, ds = 0\}$ by an index argument as given in [11, 4.5]. The operator \tilde{L}^{\top} on the left-hand side of (15) is also invertible under the condition that c is not a circle, with an inverse given by

$$(16) \qquad (\tilde{L}^{\top})^{-1}\psi = (L^{\top})^{-1}\psi + \frac{\overline{\langle (L^{\top})^{-1}\psi\kappa \rangle}}{1 - \overline{\langle \kappa(L^{\top})^{-1}\kappa \rangle}}(L^{\top})^{-1}\kappa.$$

This is well defined unless $\kappa \equiv \text{constant. Indeed, letting } f = (L^\top)^{-1}\kappa$, we have $-fD_s^2f + \kappa^2f^2 = \kappa f$, which implies $\overline{\langle \kappa f \rangle} \geq \overline{\langle \kappa^2f^2 \rangle}$. By the Schwarz inequality we have $\overline{\langle \kappa f \rangle} \leq \overline{\langle \kappa^2f^2 \rangle}$, which ensures $\overline{\langle \kappa f \rangle} \leq 1$. Equality requires $\overline{\langle fD_s^2f \rangle} = 0$ or f = constant, which in turn implies that $\kappa = \text{constant}$ and that c is a circle. We note for future use that $(\tilde{L}^\top)^{-1}\kappa = (L^\top)^{-1}\kappa$.

We hereafter assume that c has length 1, is parametrized with its arc-length divided by 2π , and that it is different from the unit circle (which is a singular point in $B_i/(\text{sim})$). We can therefore write

(17)
$$h^{\top} = \left((\tilde{L}^{\top})^{-1} \psi(h) v - i \overline{\langle \kappa(\tilde{L}^{\top})^{-1} \psi(h) \rangle} c \right) + i \overline{\langle D_s h \cdot v \rangle} c + \overline{\langle D_s h \cdot n \rangle} c$$

with $\psi(h) = v \cdot Lh - \overline{\langle D_s h \cdot n \rangle} \kappa$.

The right-hand term in (17) is the sum of three orthogonal terms, the last two forming the vertical projection for the submersion Imm/(transl) \rightarrow Imm/(sim). Applying O'Neill's formula twice, to this submersion and to Imm/(sim) \rightarrow $B_i/(\text{sim})$, we see that the correcting term for the sectional curvature on $B_i/(\text{sim})$ relative to the curvature on Imm/(sim), in the direction of the horizontal vectors h_1 and h_2 , is

$$\rho(h_1, h_2)_c = \frac{3}{4} \| (\tilde{L}^\top)^{-1} \psi([\bar{h}_1, \bar{h}_2]_c) v - i \overline{\langle \kappa(\tilde{L}^\top)^{-1} \psi([\bar{h}_1, \bar{h}_2]_c) \rangle} c \|^2,$$

 \bar{h}_1, \bar{h}_2 being horizontal extensions of h_1 and h_2 . From the identity

$$||bv - i\overline{\langle \kappa b \rangle}c||_c^2 = \int |b'v + \kappa bn - \overline{\langle \kappa b \rangle}n|^2 ds = \int (bLb + \kappa^2 b^2 n - \overline{\langle \kappa b \rangle}\kappa b) ds$$
$$= \int b(\tilde{L}^T b) ds$$

we can write

$$\rho(h_1, h_2)_c = \frac{3}{4} \int \psi([\bar{h}_1, \bar{h}_2]_c) (\tilde{L}^\top)^{-1} \psi([\bar{h}_1, \bar{h}_2]_c) \, ds.$$

We now proceed to the computation of the Lie bracket:

5.7. Proposition. We have

$$\psi([h_1^{\perp}, h_2^{\perp}]_c) = W_s(D_s h_1 \cdot n, D_s h_2 \cdot n) - \overline{\langle \det(D_s h_1, D_s h_2) \rangle \kappa}$$

where $W_s(h, k) = hD_sk - kD_sh$ is the Wronskian with respect to the arc-length parameter.

PROOF. We take $h_1, h_2 \in \{f \in C^{\infty}(S^1, \mathbb{R}^2) : \int f \, ds = 0\}$ which are horizontal at c, consider them as constant vector fields on Imm/(transl) and take, as horizontal extensions, their horizontal projections $\gamma \mapsto h_1^{\perp}(\gamma), h_2^{\perp}(\gamma)$. Then we compute the Lie bracket evaluated at γ :

$$[h_1^{\perp},h_2^{\perp}]|_{\gamma} = D_{c,h_2}h_1^{\perp}(\gamma) - D_{c,h_1}h_2^{\perp}(\gamma) = -D_{c,h_2}h_1^{\perp}(\gamma) + D_{c,h_1}h_2^{\perp}(\gamma)$$

since $h_i^{\top} + h_i^{\perp} = h_i$ is constant for i = 1, 2. We have

$$h_1^{\top}(\gamma) = \left((\tilde{L}_{\gamma}^{\top})^{-1} \psi_{\gamma}(h_1) v_{\gamma} - i \overline{\langle \kappa_{\gamma} (\tilde{L}_{\gamma}^{\top})^{-1} \psi_{\gamma} \rangle}_{\gamma} \gamma \right) + i \overline{\langle D_{s_{\gamma}} h_1 \cdot n_{\gamma} \rangle}_{\gamma} \gamma + \overline{\langle D_{s_{\gamma}} h_1 \cdot v_{\gamma} \rangle}_{\gamma} \gamma$$

with $\psi_{\gamma}(h_1) = v_{\gamma} \cdot L_{\gamma} h_1 - \overline{\langle D_{s_{\gamma}} h_1 \cdot v_{\gamma} \rangle}_{\gamma} \kappa_{\gamma}$. We have added subscripts γ to quantities that depend on the curve, with $D_{s_{\gamma}}$ standing for the derivative with respect to the γ arclength (we still use no subscript for $\gamma = c$). Note that $\overline{\langle D_{s_{\gamma}} h_1 \cdot n_{\gamma} \rangle}_{\gamma} = \ell_{\gamma} \overline{\langle D_{s} h_{1} \cdot n_{\gamma} \rangle}$ and $\overline{\langle D_{s_{\gamma}} h_{1} \cdot v_{\gamma} \rangle}_{\gamma} = \ell_{\gamma} \overline{\langle D_{s} h_{1} \cdot v_{\gamma} \rangle}$, which is a first simplification. Also, since we assume that h_{1} is horizontal at c, we have $\overline{\langle D_{s} h_{1} \cdot n \rangle} = \overline{\langle D_{s} h_{1} \cdot v \rangle} = 0$ and $v \cdot Lh_{1} = 0$, which implies $\psi(h_{1}) = 0$.

We therefore have (to simplify, we temporarily use the notation $f' = D_s f$)

(18)
$$D_{c,h_2}h_1^{\top} = \left((\tilde{L}^{\top})^{-1} D_{c,h_2} \psi_{\gamma}(h_1) v - i \overline{\langle \kappa(\tilde{L}^{\top})^{-1} D_{c,h_2} \psi_{\gamma}(h_1) \rangle} c \right) + i \overline{\langle h'_1 \cdot D_{c,h_2} n_{\gamma} \rangle} c + \overline{\langle h'_1 \cdot D_{c,h_2} v_{\gamma} \rangle} c.$$

Since $D_{c,h_2}v_{\gamma}=(h_2'\cdot n)n$ and $D_{c,h_2}n_{\gamma}=-(h_2'\cdot n)v$ we immediately obtain the expression of the last two terms in (18), which are

$$(19) -i\overline{\langle (h'_1 \cdot v)(h'_2 \cdot n)\rangle}c + \overline{\langle (h'_1 \cdot n)(h'_2 \cdot n)\rangle}c.$$

We now focus on the variation of ψ_{γ} . We need to compute

$$D_{c,h_2}\psi_{\gamma}(h_1) = D_{c,h_2}(v_{\gamma} \cdot L_{\gamma}h_1) - \overline{\langle (h'_1 \cdot v)(h'_2 \cdot n) \rangle} \kappa.$$

If h is a constant vector field, we have

$$D_{s_{\gamma}}h = h' \|\gamma'\|^{-1}$$
 and $L_{\gamma}h = -(h' \|\gamma'\|^{-1})' \|\gamma'\|^{-1}$.

This implies

$$D_{c,h_2}L_{\gamma}h_1 = -h_1''D_{c,h_2}\|\gamma'\|^{-1} - (h_1'D_{c,h_2}\|D_s\gamma\|^{-1})' = 2h_1''(h_2' \cdot v) + h_1'(h_2' \cdot v)'.$$

Therefore

$$D_{c,h_2}(L_{\gamma}h_1 \cdot v_{\gamma}) = (h_1' \cdot v)(h_2' \cdot v)' - (h_1'' \cdot n)(h_2' \cdot n).$$

Using

$$h_1'' = ((h_1' \cdot v)v + (h_1' \cdot n)n)' = ((h_1' \cdot v)' - \kappa(h_1' \cdot n))v + ((h_1' \cdot n)' + \kappa(h_1' \cdot v))n$$

and the fact that $h_1'' \cdot v = h_2'' \cdot v = 0$, we can write

$$D_{c,h_2}(L_{\nu}h_1 \cdot v_{\nu}) = -(h'_2 \cdot n)(h'_1 \cdot n)',$$

which yields

$$D_{c,h_2}\psi_{\gamma}(h_1) = -(h_2' \cdot n)(h_1' \cdot n)' - \overline{\langle (h_1' \cdot v)(h_2' \cdot n)\rangle}\kappa.$$

By symmetry

$$D_{c,h_2}\psi_{\gamma}(h_1) - D_{c,h_1}\psi_{\gamma}(h_2) = W_s(h'_1 \cdot n, h'_2 \cdot n) - \overline{\langle \det(h'_1, h'_2) \rangle} \kappa,$$

where $W_s(\varphi_1, \varphi_2) = \varphi_1 \varphi_2' - \varphi_1' \varphi_2$. Combining this with (19), we get

$$\begin{split} [h_1^{\perp},h_2^{\perp}]_c &= (\tilde{L}^{\top})^{-1} \big(W_s(h_1' \cdot n,h_2' \cdot n) - \overline{\langle \det(h_1',h_2') \rangle \kappa} \big) v \\ &- i \overline{\langle \kappa (\tilde{L}^{\top})^{-1} (W_s(h_1' \cdot n,h_2' \cdot n) - \overline{\langle \det(h_1',h_2') \rangle \kappa}) \rangle c} - i \overline{\langle \det(h_1',h_2') \rangle c} \end{split}$$

so that

$$\psi([h_1^{\perp}, h_2^{\perp}]_c) = W_s(h_1' \cdot n, k_2' \cdot n) - \overline{\langle \det(h_1', h_2') \rangle} \kappa.$$

(We have used the fact that $\psi(bv + i\alpha c) = \tilde{L}^{\top}b$.)

We therefore obtain the formula

(20)
$$\rho(h_1, h_2)_c = \frac{3}{4} \int \left(W_s(D_s h_1 \cdot n, D_s h_2 \cdot n) - \overline{\langle \det(D_s h_1, D_s h_2) \rangle \kappa} \right) \cdot (\tilde{L}^\top)^{-1} \left(W_s(D_s h_1 \cdot n, D_s h_2 \cdot n) - \overline{\langle \det(D_s h_1, D_s h_2) \rangle \kappa} \right) ds$$

with $(\tilde{L}^{\top})^{-1}$ given by (16). Finally, assuming that h_1 and h_2 are orthogonal,

$$k_{\text{span}(h_1,h_2)}^{B_i/(\text{sim})} = k_{\text{span}(h_1,h_2)}^{\text{Imm}/(\text{sim})} + \rho(h_1,h_2)_c$$

where $k_{\text{span}(h_1,h_2)}^{\text{Imm/(sim)}}$ is given in (9).

A similar (and simpler) computation provides the correcting term for the space B_i /(transl, scale). In this case, the rotation part of the vertical space disappears, and the remaining two components (parametrization and scale) are orthogonal. The result is

(21)
$$\rho(h_1, h_2)_c = \frac{3}{4} \int W_s(D_s h_1 \cdot n, D_s h_2 \cdot n) (L^\top)^{-1} W_s(D_s h_1 \cdot n, D_s h_2 \cdot n) ds.$$

5.8. An upper bound for $k_{\text{span}(h_1,h_2)}^{B_i/(\text{sim})}$

Here we derive an explicit upper bound for $k_{\text{span}(h_1,h_2)}^{B_i/(\text{sim})}$ at a fixed curve $c \in B_i/(\text{sim})$ and a fixed tangent vector h_2 . This will show that geodesics (such as the one in the h_1 direction) have at least a small interval before they meet another geodesic. The size of this interval can be controlled, as we will see, by an upper bound that involves the supremum norm of the first two derivatives of h_1 .

We assume that c has length 2π . Since Imm/(sim) is isometric to Gr(2, V), its sectional curvature is not larger than 2 as already remarked. We estimate the terms in $\rho(h_1, h_2)_c = \frac{3}{4} \overline{\langle \psi(h_1, h_2)(\widetilde{L}^\top)^{-1}\psi(h_1, h_2)\rangle}$ where

$$\psi(h_1, h_2) = W_s(D_s h_1 \cdot n, D_s h_2 \cdot n) - \overline{\langle \det(D_s h_1, D_s h_2) \rangle} \kappa.$$

For a fixed h_2 , $\psi(h_1,h_2)$ is function of h_1 belonging to $H^{-1}(c)$. We estimate $\|\psi(h_1,h_2)\|_{c,-1}$ and then $\rho(h_1,h_2)_c$ by estimating the norm of the operator $(L^\top)^{-1}$ which maps $H^{-1}(c)$ to $H^1(c)$.

If
$$f \in H^0(c)$$
, then $||f||_{c,-1} \le ||f||_{c,0}$ and $||f'||_{c,-1} \le ||f||_{c,0}$. Therefore,

$$||W_s(D_sh_1 \cdot n, D_sh_2 \cdot n)||_{-1} = ||(D_sh_1 \cdot n)D_s(D_sh_2 \cdot n) - D_s(D_sh_1 \cdot n)(D_sh_2 \cdot n)||_{-1}$$

$$\leq (||D_sh_2 \cdot n||_{c,\infty} + ||D_s(D_sh_2 \cdot n)||_{c,\infty})||D_sh_1 \cdot n||_{c,0}.$$

Since h_1 has norm 1, $||D_s h_1 \cdot n||_{c,0}$ and $||D_s h_1 \cdot v||_{c,0}$ are $\leq \sqrt{2\pi}$. Hence

$$\overline{\langle \det(D_{s}h_{1}, D_{s}h_{2})\rangle} \leq \overline{\langle |D_{s}h_{1} \cdot n| \cdot |D_{s}h_{2} \cdot v|\rangle} + \overline{\langle |D_{s}h_{1} \cdot v| \cdot |D_{s}h_{2} \cdot n|\rangle}
\leq \frac{1}{2\pi} (\|D_{s}h_{1} \cdot n\|_{c,0} \cdot \|D_{s}h_{2} \cdot v\|_{c,0} + \|D_{s}h_{1} \cdot v\|_{c,0} \cdot \|D_{s}h_{2} \cdot n\|_{c,0}) \leq 2.$$

This results in

$$\|\psi(h_1, h_2)\|_{c,-1} \le \sqrt{2\pi} (\|D_s h_2 \cdot n\|_{c,\infty} + \|D_s(D_s h_2 \cdot n)\|_{c,\infty} + 2\sqrt{\langle \kappa^2 \rangle}).$$

Now

$$\overline{\langle \psi(\widetilde{L}^\top)^{-1} \psi \rangle} = \overline{\langle \psi(L^\top)^{-1} \psi \rangle} + \frac{\overline{\langle \psi(L^\top)^{-1} \kappa \rangle}^2}{1 - \overline{\langle \kappa(L^\top)^{-1} \kappa \rangle}} \leq \frac{\overline{\langle \psi(L^\top)^{-1} \psi \rangle}}{1 - \overline{\langle \kappa(L^\top)^{-1} \kappa \rangle}}$$

since
$$\overline{\langle \psi(L^\top)^{-1} \kappa \rangle}^2 \leq \overline{\langle \psi(L^\top)^{-1} \psi \rangle} \cdot \overline{\langle \kappa(L^\top)^{-1} \kappa \rangle}$$
.

5.9. PROPOSITION. If $\psi \in H^{-1}(c)$ then

$$\overline{\langle \psi(L^{\top})^{-1}\psi \rangle} \leq \frac{1}{2\pi} (1+3\|1-\kappa^2\|_{c,\infty}) \|\psi\|_{c,-1}^2.$$

PROOF. Let $L_o = -D_s^2 + 1$. Let $L^\top f = L_o f_o = \psi$. Then, $f, f_o \in H^1(c)$ and $\|f_o\|_{c,1} = \|\psi\|_{c,-1}$. Let $g = f - f_o$ so that $L^\top g = (1 - \kappa^2) f_o$. The eigenvalues of L^\top are positive and

bounded from below by 1/2 (see [3]). Therefore, $\|g\|_{c,0}^2 \le 2(g, L^\top g)$ where $(g, L^\top g) = \int gL^\top g \, ds$. We also have $\|g'\|_{c,0}^2 \le (g, L^\top g)$. Hence,

$$\|g\|_{c,1}^2 \leq 3(g,L^{\top}g) \leq 3\int (1-\kappa^2)gf_o\,ds \leq 3\|1-\kappa^2\|_{c,\infty}\|g\|_{c,1}\|f_o\|_{c,1}.$$

Therefore, $\|g\|_{c,1} \le 3\|1 - \kappa^2\|_{c,\infty} \|\psi\|_{c,1}$ and $\|f\|_{c,1} \le (1 + 3\|1 - \kappa^2\|_{c,\infty}) \|\psi\|_{c,-1}$. Finally,

$$\overline{\langle \psi(L^{\top})^{-1}\psi \rangle} \leq \frac{1}{2\pi} \|\psi\|_{c,-1} \cdot \|(L^{\top})^{-1}\psi\|_{c,1} \leq \frac{1}{2\pi} (1+3\|1-\kappa^2\|_{c,\infty}) \|\psi\|_{c,-1}^2.$$

Putting all the estimates together we get, for orthonormal h_1 , h_2 as always,

(22)
$$0 \leq k_{\text{span}(h_{1},h_{2})}^{B_{i}/(\text{sim})} \leq 2 + \frac{3(1+3\|1-\kappa^{2}\|_{c,\infty}) \left(\|D_{s}h_{2}\cdot n\|_{c,\infty} + \|(D_{s}h_{2}\cdot n)'\|_{c,\infty} + 2\sqrt{\langle\kappa^{2}\rangle}\right)^{2}}{4\left(1-\langle\kappa(L^{\top})^{-1}\kappa\rangle\right)}.$$

6. Numerical procedure and experiments

The distance $D_{\text{op,dif}}$ given in 4.1 can be computed in a very short time by dynamic programming, using a slight modification of a procedure from [16]. Here is a sketch of how it works.

Let $F(\alpha^0, \alpha^1) = \max(0, \cos((\alpha^0 - \alpha^1)/2))$, and assume that the curves are discretized over intervals $[\theta^i(k), \theta^i(k+1)), k=0, n^i-1, i=0, 1$, so that the angles have constant values, $\alpha^i(k)$ on these intervals. The problem is then equivalent to maximizing

$$\sum_{k,l} F_{kl} \int_{\max(\theta^{0}(k),\phi^{-1}(\theta^{1}(l+1)))}^{\min(\theta^{0}(k+1),\phi^{-1}(\theta^{1}(l+1)))} \sqrt{\phi_{\theta}} d\theta$$

with $F_{kl} = F(\alpha^0(k), \alpha^1(l))$. Because the integral of $\sqrt{\phi_{\theta}}$ is maximal for linear ϕ , we must in fact maximize

$$\sum_{k,l} F_{kl} \sqrt{(\max(\theta^{0}(k), \tilde{\theta}^{1}(l))) - \min(\theta^{0}(k+1), \tilde{\theta}^{1}(l+1))))^{+}} \cdot \sqrt{(\max(\tilde{\theta}^{0}(k), \theta^{1}(l))) - \min(\tilde{\theta}^{0}(k+1), \theta^{1}(l+1))))^{+}}$$

with the notation $\tilde{\theta}^0(k) = \phi(\theta^0(k))$ and $\tilde{\theta}^1(l) = \phi^{-1}(\theta^1(l))$. The method now essentially implements a coupled linear programming procedure over the values of $\tilde{\theta}_0$ and $\tilde{\theta}_1$. See [18, 16] for more details. This procedure is very fast, and one still obtains an efficient procedure by combining it with an exhaustive search for an optimal rotation.

For closed curves, we can furthermore optimize the result with respect to the offset $\phi(0) \in S^1$, for the diffeomorphism. Doing so provides the value of

$$D'_{\text{op,diff,rot}}(c^0, c^1) = \inf_{\phi} \arccos \sqrt{(C_{-}(\phi))^2 + (S_{-}(\phi))^2},$$

where the notation D' is to remember that the minimization is over $\phi \in C^{\infty,+}(S^1)$ and not $C^{\infty,+}([0,2\pi])$.

This combination of the almost instantaneous dynamic programming method and of an exhaustive search over two parameters provides a feasible elastic matching method for closed curves. But this does not provide the geodesic distance over $B_i/(\text{sim})$, since we worked with great circles instead of the Neretin geodesics. There are two consequences for this: first, the resulting distance is only a lower bound of the distance on $B_i/(\text{sim})$, and second, since the closedness constraint is not included, the curves generally become open during the evolution (as shown in the experiments).

However, the optimal diffeomorphism which has been obtained by this approach can be used to reparametrize the curve c^0 , and we can compute the geodesic between $c^0 \circ \phi^*$ and c^1 in Imm/(sim) using Neretin geodesics, which forms, this time, an evolution of closed curves. Its geodesic length now obviously provides an upper bound for the geodesic distance on B_i /(sim). The numerical results that are presented in Figures 4 to 8 compare the great circles and Neretin geodesics obtained using this method. Quite surprisingly, the differences between the lower and upper bounds in these examples are quite small.

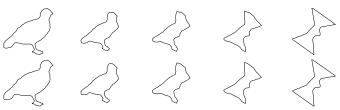


FIG. 4. Curve evolution with and without the closedness constraint. Lower and upper bounds for the geodesic distance: 0.443 and 0.444.

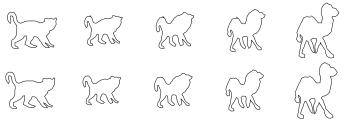


FIG. 5. Curve evolution with and without the closedness constraint. Lower and upper bounds for the geodesic distance: 0.462 and 0.46.4.



FIG. 6. Curve evolution with and without the closedness constraint. Lower and upper bounds for the geodesic distance: 0.433 and 0.439.

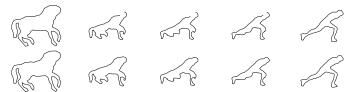


FIG. 7. Curve evolution with and without the closedness constraint. Lower and upper bounds for the geodesic distance: 0.498 and 0.532.

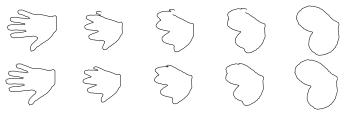


FIG. 8. Curve evolution with and without the closedness constraint. Lower and upper bounds for the geodesic distance: 0.513 and 0.528.

7. Appendix: The Geodesic equation on $G^{\mathrm{imm,scal},1,\infty}$

7.1. The geodesic equation

We use the method of [11] for the space $\{c \in \operatorname{Imm}_c : c(1) = 0\}$ which is an open subset in a Fréchet space, with tangent space $\{h \in C^{\infty}(S^1, \mathbb{C}) : f(1) = 0\}$. We shall use the following conventions and results from [11]:

$$D_{s} = D_{s,c} = \frac{\partial_{\theta}}{|c_{\theta}|}, \quad ds = |c_{\theta}| d\theta, \quad D_{c,m}\ell(c) = \int \langle D_{s}m, v_{c} \rangle ds = -\int \kappa_{c} \langle m, n_{c} \rangle ds,$$

$$D_{c,m}(D_{s}) = -\langle D_{s}m, v_{c} \rangle D_{s}, \quad D_{c,m}(ds) = \langle D_{s}m, v_{c} \rangle ds.$$

Then the derivative of the metric at c in direction m is

$$\begin{split} D_{c,m}G_c(h,k) &= \frac{1}{\ell_c^2} \int \kappa_c \langle m, n_c \rangle \, ds \cdot \int \langle -D_s^2 h, k \rangle \, ds \\ &\quad + \frac{1}{\ell_c} \int \langle D_s m, v_c \rangle \langle D_s^2 h, k \rangle \, ds + \frac{1}{\ell_c} \int \langle D_s (\langle D_s m, v_c \rangle D_s h), k \rangle \, ds \\ &\quad - \frac{1}{\ell_c} \int \langle D_s^2 h, k \rangle \langle D_s m, v_c \rangle \, ds \\ &\quad = \frac{1}{\ell_c^2} \int \kappa_c \langle m, n_c \rangle \, ds \cdot \int \langle -D_s^2 h, k \rangle \, ds \\ &\quad - \frac{1}{\ell_c} \int \langle -D_s^2 m, D_s^{-1} (\langle D_s h, D_s k \rangle v_c) \rangle \, ds. \end{split}$$

According to [11, 2.1] we should rewrite this as

$$D_{(c,m)}G_c(h,k) = G_c(K_c^n(m,h),k) = G_c(m,H_c^n(h,k)),$$

and thus we find the two versions K and H of the G-gradient of $c \mapsto G_c(h, k)$:

$$K_c(m,h) = \frac{1}{\ell_c} \int \kappa_c \langle m, n_c \rangle \, ds \cdot h - D_s^{-1}(\langle D_s m, v_c \rangle D_s h),$$

$$H_c(h,k) = -\frac{1}{\ell_c} D_s^{-2}(\kappa_c n_c) \cdot \int \langle -D_s^2 h, k \rangle \, ds - D_s^{-1}(\langle D_s h, D_s k \rangle v_c),$$

which gives us the geodesic equation by [11, 2.4]:

(23)
$$c_{tt} = \frac{1}{2} H_c^n(c_t, c_t) - K_c^n(c_t, c_t) = -\frac{1}{2} D_s^{-2}(\kappa_c n_c) \|c_t\|_{G_c}^2 - \frac{1}{2} D_s^{-1}(|D_s c_t|^2 v_c) g$$
$$-\frac{1}{\ell_c} \int \kappa_c \langle c_t, n_c \rangle \, ds \cdot c_t - D_s^{-1}(\langle D_s c_t, v_c \rangle D_s c_t).$$

7.2. THEOREM. For each $k \geq 3/2$ the geodesic equation derived in 7.1 has unique local solutions in the Sobolev space of H^k -immersions. The solutions depend C^{∞} on t and on the initial conditions $c(0,\cdot)$ and $c_t(0,\cdot)$. The domain of existence (in t) is uniform in k and thus this also holds in $Imm_* := \{c \in Imm(S^1, \mathbb{R}^2) : c(1) = 0\}$.

PROOF. The proof is very similar to the one of [11, 4.3]. We denote by * any space of based loops (c(1) = 0). We consider the geodesic equation as the flow equation of a smooth (C^{∞}) vector field on the H^2 -open set $U^k \times H_*^k(S^1, \mathbb{R}^2)$ in the Sobolev space $H_*^k(S^1, \mathbb{R}^2) \times H_*^k(S^1, \mathbb{R}^2)$ where $U^k = \{c \in H_*^k : |c_\theta| > 0\} \subset H^k$ is H^2 -open. To see that this works we will use the following facts: By the Sobolev inequality we have a bounded linear embedding $H_*^k(S^1, \mathbb{R}^2) \subset C_*^m(S^1, \mathbb{R}^2)$ if k > m+1/2. The Sobolev space $H_*^k(S^1, \mathbb{R})$ is a Banach algebra under pointwise multiplication if k > 1/2. For any fixed smooth mapping f the mapping f the mapping f to f is smooth f if f

$$c_{t} = u =: X_{1}(c, u),$$

$$u_{t} = -D_{s,c}^{-2} \left(\frac{1}{2} ||u|_{t=0}||_{G}^{2} \kappa_{c} n_{c} + \frac{1}{2} D_{s,c} (|D_{s,c} u|^{2} v_{c}) + D_{s,c} (\langle D_{s,c} u, v_{c} \rangle D_{s,c} u)\right)$$

$$-\left(\frac{1}{\ell_{c}} \int \langle u, D_{s,c}^{2} c \rangle ds\right) \Big|_{t=0} u$$

$$=: X_{2}(c, u).$$

Here we have used the fact that along any geodesic the norm $||c_t||_G$ and the scaling momentum $-(1/\ell_c)\int \langle c_t, D_{s,c}^2 c \rangle ds = \partial_t \log \ell(c)$ are both constant in t. Now a term by

term investigation shows that the expression in the brackets is smooth $U^k \times H^k \to H^{k-2}$ since k-2>1/2. The operator $-D_{s,c}^{-2}$ then takes it smoothly back to H^k . So the vector field $X=(X_1,X_2)$ is smooth on $U^k \times H^k$. Thus the flow Fl^k exists on H^k and is smooth in t and in the initial conditions for fixed k.

Now we consider smooth initial conditions $c_0 = c(0,\cdot)$ and $u_0 = c_t(0,\cdot) = u(0,\cdot)$ in $C^\infty(S^1,\mathbb{R}^2)$. Suppose the trajectory $\mathrm{Fl}^k_t(c_0,u_0)$ of X through these initial conditions in H^k maximally exists for $t\in (-a_k,b_k)$, and the trajectory $\mathrm{Fl}^{k+1}_t(c_0,u_0)$ in H^{k+1} maximally exists for $t\in (-a_{k+1},b_{k+1})$ with $b_{k+1}< b_k$. By uniqueness we have $\mathrm{Fl}^{k+1}_t(c_0,u_0)=\mathrm{Fl}^k_t(c_0,u_0)$ for $t\in (-a_{k+1},b_{k+1})$. We now apply ∂_θ to the equation $u_t=X_2(c,u)=-D^{-2}_{s,c}(\ldots)$; note that the commutator $[\partial_\theta,-D^{-2}_{s,c}]$ is a pseudodifferential operator of order -2 again, and write $w=\partial_\theta u$. We obtain $w_t=\partial_\theta u_t=-D^{-2}_{s,c}\partial_\theta(\ldots)+[\partial_\theta,-D^{-2}_{s,c}](\ldots)+\mathrm{const}\cdot w$. In the term $\partial_\theta(\ldots)$ we now consider only the terms $\partial_\theta^3 u$ and rename them $\partial_\theta^2 w$. Then we get an equation $w_t(t,\theta)=\tilde X_2(t,w(t,\theta))$ which is inhomogeneous bounded linear in $w\in H^k$ with coefficients bounded linear operators on H^k which are C^∞ functions of $c,u\in H^k$. These we already know on the interval $(-a_k,b_k)$. This equation therefore has a solution $w(t,\cdot)$ for all t for which the coefficients exist, thus for all $t\in (a_k,b_k)$. The limit $\lim_{t\to b_{k+1}}w(t,\cdot)$ exists in H^k and by continuity it equals $\partial_\theta u$ in H^k at $t=b_{k+1}$. Thus the H^{k+1} -flow was not maximal and can be continued. So $(-a_{k+1},b_{k+1})=(a_k,b_k)$. We can iterate this and conclude that the flow of X exists in $\bigcap_{m\ge k}H^m=C^\infty$.

ACKNOWLEDGMENTS. All authors were supported by NSF-Focused Research Group: The geometry, mechanics, and statistics of the infinite-dimensional shape manifolds. PWM was also supported by FWF Project P 17108.

REFERENCES

- [1] P. ALEXANDROFF H. HOPF, Topologie. I. Springer, Berlin, 1974.
- [2] R. BASRI L. COSTA D. GEIGER D. JACOBS, *Determining the similarity of deformable shapes*. In: IEEE Workshop on Physics based Modeling in Computer Vision, 1995, 135–143.
- [3] R. D. BENGURIA M. LOSS, Connection between the Lieb-Thirring conjecture for Schrödinger operators and an isoperimetric problem for ovals in the plane. In: Partial Differential Equations and Inverse Problems, Contemp. Math. 362, Amer. Math. Soc., 2004, 53–61.
- [4] M. P. Do CARMO, Riemannian Geometry. Birkhäuser, 1992.
- [5] U. GRENANDER D. M. KEENAN, On the shape of plane images. SIAM J. Appl. Math. 53 (1991), 1072–1094.
- [6] S. HELGASON, *Differential Geometry, Lie Groups and Symmetric Spaces*. Grad. Stud. Math. 34, Amer. Math. Soc., 1978 (revised version, 2001).
- [7] E. KLASSEN A. SRIVASTAVA W. MIO S. JOSHI, Analysis of planar shapes using geodesic paths on shape spaces. IEEE Trans. Pattern. Anal. Machine Intell. 26 (2002), no. 3.
- [8] A. KRIEGL M. LOSIK P. W. MICHOR, Choosing roots of polynomials smoothly, II. Israel J. Math. 139 (2004), 183–188.
- [9] A. KRIEGL P. W. MICHOR, The Convenient Setting of Global Analysis. Math. Surveys Monogr. 53, Amer. Math. Soc., 1997.
- [10] H. KRIM A. YEZZI (eds.), Statistics and Analysis of Shapes. Birkhäuser, 2006.

- [11] P. MICHOR D. MUMFORD, An overview of the riemannian metrics on spaces of curves using the hamiltonian approach. Appl. Comput. Harmonic Anal. 23 (2007), 64–113.
- [12] W. MIO A. SRIVASTAVA S. JOSHI, On the shape of plane elastic curves. Tech. report, Florida State Univ., 1995.
- [13] Y. A. NERETIN, On Jordan angles and the triangle inequality in Grassmann manifolds. Geom. Dedicata 86 (2001), 81–92.
- [14] B. O'NEILL, The fundamental equations of a submersion. Michigan Math. J. (1966), 459-469.
- [15] E. SHARON D. MUMFORD, 2d-shape analysis using conformal mapping. Int. J. Comput. Vision 70 (2006), 55–75.
- [16] A. TROUVÉ L. YOUNES, Diffeomorphic matching in 1d: designing and minimizing matching functionals. In: ECCV 2000, Proc. 6th European Conf. on Computer Vision (Dublin, 2000), D. Vernon (ed.), Lecture Notes in Comput. Sci. 1842, Springer, 2000, 573–587.
- [17] A. TROUVÉ L. YOUNES, On a class of diffeomorphic matching problems in one dimension. SIAM J. Control Optim. 39 (2002), 1112–1135.
- [18] L. YOUNES, Computable elastic distances between shapes. SIAM J. Appl. Math. 58 (1998), 565–586.
- [19] L. YOUNES, Optimal matching between shapes via elastic deformations. Image and Vision Computing 17 (1999), 381–389.

Received 28 June 2007, and in revised form 24 July 2007.

L. Younes Johns Hopkins University BALTIMORE, MD 21218, USA laurent.younes@jhu.edu

Peter.Michor@univie.ac.at

P. W. Michor Fakultät für Mathematik, Universität Wien Nordbergstrasse 15, A-1090 WIEN, Austria and Erwin Schrödinger Institut für Mathematische Physik Boltzmanngasse 9, A-1090 WIEN, Austria

J. M. Shah Department of Mathematics, Northeastern University 360 Huntington Avenue, BOSTON, MA 02115, USA shah@neu.edu

D. Mumford Division of Applied Mathematics, Brown University Box F, PROVIDENCE, RI 02912, USA David_Mumford@brown.edu